Adel Tea Dance 15 December 2014

Adel Tea Dance

Adel Methodist Church Hall, Gainsborough Avenue, Leeds, LS16 7PQ at 1.45pm

Faith Tea

Musician: Ian Slater

KENDALL'S HORNPIPE J32 · 2/4L

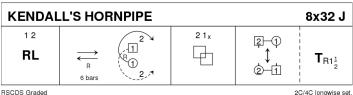
RSCDS Graded 22 · Crib: MiniCribs · Diagram: Keith Rose's Diagrams

1-8 1s+2s dance R&L

9-16 1s lead down for 3, up for 3, cross over & cast down to 2nd place

2s+1s dance Ladies Chain 17-24

25-32 2L+1M & 2M+1L Adv+Ret, 1s turn RH 1.1/2 times

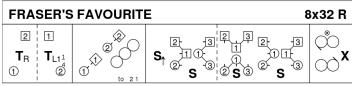


2C/4C longwise set.

2 FRASER'S FAVOURITE R32 · 3/4L

John Laurie: The Leaflet Dances with Music · Crib: MiniCribs · Diagram: Keith Rose's Diagrams

- 1M+2L turn RH, 2M+1L turn LH 1.1/2 times to end 1-8 facing partners
- 1s+2s dance diagonal RSh reel of 4 (1s end in 2nd 9-16 place)
- 17-24 1s set advancing to end BtoB Lady facing up Man down & dance Crown Triangles
- 25-32 1s dance RSh reel of 3 on opposite sides giving RSh to 2nd corners & cross back to 2nd place

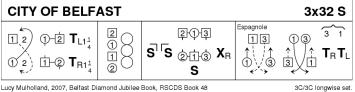


John Laurie, 1972, RSCDS Leaflet 3C/4C longwise set

3 **CITY OF BELFAST** S32 · 3/3L

Lucy Mulholland: RSCDS XLVIII 6 · Crib: MiniCribs · Diagram: Keith Rose's Diagrams

- 1-8 1s dance 1/2 Fig of 8 round 2s, 1L+2M turn RH 1.1/4 times while 1M+2L turn LH 1.1/4 times & 1s end BtoB facing opp sides
- 9-16 1s+2s dance reel of 4 across & 2s end in 1st places while 1s pass LSh to face 1st corners
- 17-24 1s set to 1st corner & 2nd corner ending (turning to right) between corners, all set & 1s cross RH
- 25-32 1s+3s dance Espagnole:



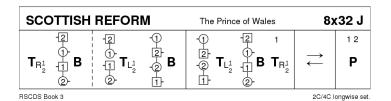
3C/3C longwise set

25-26 1s+3s cross (Ladies lead across RH passing between Men) with Ladies changing places RH 27-28 1s+3s cross back (Men lead across RH between Ladies) with Men changing places RH 29-32 3s turn RH as 1s turn LH to end 2 3 1

SCOTTISH REFORM J32 · 2/4L

RSCDS III 1 · Crib: MiniCribs · Diagram: Keith Rose's Diagrams

- 1-8 1s 1/2 turn RH into centre to Bal-in-Line across with 2s, 1/2 turn 2s into centre LH & Bal-in-Line
- 1s 1/2 turn 2s LH & again Bal-in-Line across, 1s turn 9-16 RH & to places
- 1s lead down the middle & back 17-24 1s+2s dance Poussette. 2 1 25-32



1/3

5 THE MACHINE WITHOUT HORSES J32 · 3/4L

Rutherford: RSCDS XII 12 · Crib: MiniCribs · Diagram: Keith Rose's Diagrams

1-8 1s set, cast & dance RH across with 3s9-16 1s set, cast up & dance LH across with 2s

17-24 1s followed by 2s dance down, cast up behind 3s, in & dance up to top & 1s cast back to 2nd place

25-32 2s+1s dance R&L

THE MACHINE WITHOUT HORSES 8x32 J						
S 1 RA	s 1 LA	12/3	2 1 RL			

Rutherford, 1772, RSCDS Book 12

3C/4C longwise set.

6 CADGERS IN THE CANONGATE R48 · 3/4L

Walsh (18C): RSCDS IX 10 · Crib: MiniCribs · Diagram: Keith Rose's Diagrams

1-8 Is dance reels of 3 on opposite sides (1M crosses to give RSh to 2L & 1L crosses down giving LSh to 3M)
9-16 Is dance reels of 3 on own sides (1L crosses to give RSh to 2L & 1M crosses down giving LSh to 3M)
17-24 Is set to 2L, set facing down, set to 2M & back to

25-32 1s+2s set & dance RH across 1/2 way, set & dance LH back to places

33-40 1s cross RH, cast 1 place & turn LH 1.1/2 times to own sides

41-48 2s+1s dance R&L

CADGERS IN THE CANONGATE 8x48 I								
$\overset{\circ}{\bigcirc}$	∞	(1) (2)	中	(1)(x)	1	1 2		21
∞	∞	o o	① S	l s	① S	S RA S LA	X _R ′ ₁ * T _{L1¹₂}	RL

Walsh, 1748, RSCDS Book 9 3C/4C longwise set.

7 THE DREAM CATCHER S96 · 4S

Eileen Orr: RSCDS XLV 9 · Crib: MiniCribs · Diagram: Keith Rose's Diagrams

1-8 9-16	All circle 8H round & back 1s+3s dance the Swirl: Turn partner RH into Allemande hold & dance LSh round other couple 1/2 way, dance LH across & swirl to face side couples
	(BtoB with ptnr & Lady facing Man)
17-24	All dance reels of 4 across
25-32	All set & dancing couples dance out between side couples, cross & cast to change places RH with partner back into places
33-40	All set & advance with partners, retire diagonally with corners & set
41-48	1L+4M dance R&L with 3L+2M (on diagonal)
49-56	1M+2L dance R&L with 3M+4L (other diagonal)
57-64	All set with corners, Adv+Ret with partners & set
65-88	2s & 4s repeat bars 9-32
89-96	All circle 8H round & back

THE	DREAM CATCHER	Square Set	96 S
8	T _R 13 3 1 3 1 1 1 1 1 1 1 1 1 1 1 1 1 1 1	(a) (1) (b) (c) (c) (c) (c) (c) (c) (c) (c) (c) (c	ALL (2) 13 S (3) (1) X _R
2 (1) (4)(2)	ALL 2 ALL 2 S S S S S S S S S S S S S S S S S S	② ② ② ③ ③ ③ ③ ③ ④ ④ ⑥ ⑥ ⑥ ⑥ ⑥ ⑥ ⑥ ⑥ ⑥ ⑥ ⑥ ⑥ ⑥	12 2 ALL 13 S 1
22 0 1 11 4 44	ALL 24	S ALL S	1443 X _R 8

Eileen Orr, 2001, Silver Anniversary Book, RSCDS Book 45

4C/4C square set.

8 SUENO'S STONE R32 · 3/4L

1-8

Neil M Grant: Magazine Dances 2005-2009 · Crib: MiniCribs · Diagram: Keith Rose's Diagrams

1s turn RH & cast 1 place, 1s turn LH 1.1/2 times to

face 2nd corners (side by side holding LH)

1s set to 2nd corners & turning inwards set to 4th corner, 1s dance 1/2 reel of 4 with 4th corners & end facing 1st corners (holding LH)

17-24

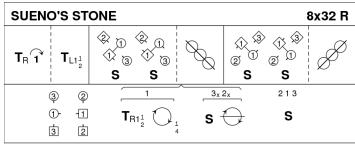
1s set to 1st corners & turning inwards set to 3rd corner, 1s dance 1/2 reel of 4 with 3rd corners & end in middle facing partner (1M down, 1L up)

25-28

25-28

25-28 dance on clockwise 1 place while 1s turn RH 1.1/2 times to end 1L between 2L+3L (at top) & 1M between 2M+3M

All chase on 1 place to own sides & set. 2 1 3



Neil N Grant, 2007, RSCDS 4 Dances 2008

3C/4C longwise set

9 THE COMPLEAT GARDENER J32 · 3/4L

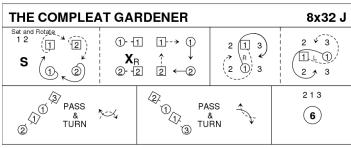
Irene Paterson: Third Book of Graded Scottish Country Dances · Crib: MiniCribs · Diagram: Keith Rose's Diagrams

1-8 1s+2s Dance Set & Rotate:
Set, rotate singly & dance on 1 place clockwise, change places RH on sides & dance on 1 place to own sides (1s in 2nd pl)

9-16 1s cross RH & cast right, cross LH up/down & cast left to en d facing 1st corners

17-24 1s dance Pass+Turn with 1st corners & pass RSh to face 2nd corners, dance Pass+Turn with 2nd corners & pass RSh to 2nd place own sides

25-32 2s+1s+3s circle 6H round & back



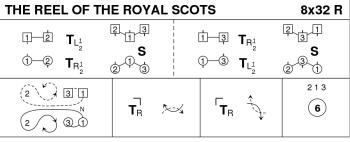
Irene Paterson, RSCDS Third Graded Book

3C/4C longwise set

10 THE REEL OF THE ROYAL SCOTS R32 · 3/4L

Roy Goldring: The Leaflet Dances with Music · Crib: MiniCribs · Diagram: Keith Rose's Diagrams

- 1-8 1s 1/2 turn 2s on sides (1M RH 1L LH) to face out, 2s+1s+3s set, 1s 1/2 turn 3s on sides (1M LH - 1L RH) end 3s facing out & 2s+3s+1s set
- 9-16 1s followed by 3s dance up between 2s, cast down 1 place, dance in & 1s cast up to 2nd place 3s end in 3rd place
- 17-24 1s turn 1st corners RH, pass partner RSh turn 2nd corners RH & cross passing partner RSh to 2nd place own sides
- 25-32 2s+1s+3s circle 6H round & back



Roy Goldring, 1983, RSCDS Leaflet 7

3C/4C longwise set

11 PROGRAMME ITEM - Extras

12 THE MINISTER ON THE LOCH S32 · 3/3L

Roy Goldring: Magazine Dances 2005-2009 · Crib: MiniCribs · Diagram: Keith Rose's Diagrams

- 1-8 1s+2s dance Diamond Poussette
- 9-16 1s dance down for 2 steps, turn 2H, dance up to top & turn 2H
- 17-24 1s+3s dance double Fig of 8 round 2s with 1s casting to start
- 25-32 1M+2M turn LH 1.1/2 times while 1L+2L turn RH 1.1/2 times, 1M+3M turn RH 1.1/2 times while 1L+3L turn LH 1.1/2 times

THE MINISTER ON THE LOCH			3 Couples	3x32 S	
1 2	→ T ← T	1 2 3	1 7 T _{R1}	1 T L1 ¹ ₂	
Р	\rightarrow $T_{B} \leftarrow T_{B}$	1 2 3 Double Figure 8	⊕ T L1½	1-3 T _{R1}	

Roy Goldring, 24 Graded & Social Dances, RSCDS 4/2008

3C/3C longwise set.

13 MUIRLAND WILLIE J32 · 3/4L

RSCDS XXI 9 · Crib: MiniCribs · Diagram: Keith Rose's Diagrams

- 1-4 1s lead down middle & cross over to cast up to 2nd pl while 2s set & cross RH to 3rd pl while 3s cast up to 1st place & cross RH
- 5-8 All set & 1/2 turn 2H to own side
- 9-16 Repeat bars 1- 8 from new pstns
- 17-24 1s lead up to 1st place & set, 1s+2s set advancing
- **25-32** 1s+2s dance Poussette. 2 1 3

MUIRLAND WILLIE 8x32 J							32 J
1	2	3	3 _x 1 _x 2 _x	312		12	1 2
2 X 1	SZ	√2 X _R	S T _{B¹₂}	R	2	s s₁	Р
RSCDS Book 21 3C/4C longwise set.							

14 THE LASS OF RICHMOND HILL R32 · 3/4L

Fiona Turnbull: A Second Book of Graded Scottish Country Dances · Crib: MiniCribs · Diagram: Keith Rose's Diagrams

- 1-8 1s lead down the middle & back to top
- 9-16 1s cast 1 place & cross passing LSh, cast round 1st corner & turn partner LH to face 1st corners
- 17-32 1s dance Corner Chain with 1st & 2nd corners:
 1s change pl RH with 1st crnrs, 1st crnrs turn LH in centre & return to places giving RH to 1s who turn LH in centre to face 2nd crnrs

1s change places RH with 2nd crnrs, 2nd crnrs turn

Fiona Turnbull, RSCDS Graded Book 2

3C/4C longwise set

LH in centre & return to places giving RH to 1s & 1s end with ½ turn LH to end 2nd pl own sides