Leeds Branch Dance February 2015

Leeds RSCDS

Saturday, 21 February 2014 7:30

Musician: Ian Muir Mc: Alan Horsfall

St Margaret's Church Hall, Horsforth, LS18 5LQ 7.30pm

1 THE LASS OF RICHMOND HILL R32 · 3/4L

Fiona Turnbull: A Second Book of Graded Scottish Country Dances · Crib: MiniCribs · Diagram: Keith Rose's Diagrams

1-8 1s lead down the middle & back to top

9-16 1s cast 1 place & cross passing LSh, cast round 1st corner & turn partner LH to face 1st corners

17-32 1s dance Corner Chain with 1st & 2nd corners:
1s change pl RH with 1st crnrs, 1st crnrs turn LH in centre & return to places giving RH to 1s who turn LH in centre to face 2nd crnrs

1s change places RH with 2nd crnrs, 2nd crnrs turn
LH in centre & return to places giving RH to 1s & 1s end with ½ turn LH to end 2nd pl own sides

Fiona Turnbull, RSCDS Graded Book 2 3C/4C longwise set

2 THE KISSING BRIDGE R32 · 3/4L

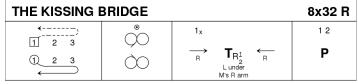
Romaine Butterfield: RSCDS XLVII 9 · Crib: MiniCribs · Diagram: Keith Rose's Diagrams

1-8 1s cast & dance behind lines to bottom & turn outwards to dance back to top

9-16 1s cross down to dance reels of 3 on opposite sides to end in partners place

17-24 1s lead down middle & cross to own sides (Lady under Mans arm, 1s lead up to top & end facing partner with 2H joined

25-32 1s+2s dance Poussette 2 1 3



Romaine Butterfield, RSCDS Book 47

3C/4C longwise set

3 MISS MILLIGAN'S STRATHSPEY S32 · 3/4L

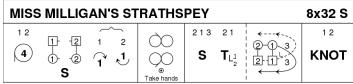
RSCDS: The Leaflet Dances with Music \cdot Crib: MiniCribs \cdot Diagram: Keith Rose's Diagrams

1-8 1s+2s circle 4H round to left, 1s turn to face 2s & set, 1s cast while 2s dance up

9-16 2s+1s+3s dance reflection reels of 3 on own sides 1s dancing in between 3s to start

17-24 2s+1s+3s set, 2s+1s 1/2 turn LH, 1s followed by 2s lead down between 3s, cross & cast up on own sides

25-32 1s+2s dance the Knot



RSCDS, 1973, RSCDS Leaflet 20

3C/4C longwise set.

4 IAN POWRIE'S FAREWELL TO AUCHTERARDER J128 · 4S

Bill Hamilton: 90 - Twelve anniversary dances celebrating ninety years of RSCDS Edinburgh Branch 13 · Crib: MiniCribs · Diagram: Keith Rose's Diagrams

1-8 All circle 8H round to the left & back (popular variation - 8 hands all the way round to left)

9-24 Ladies dance in front of ptnr & behind next Man, into RH across, in front of Man opp own ptnr & behind next Man, into RH across & back to place

25-32 All Promenade clockwise

33-40

1s & 3s dance cl'wise behind next couple & Men dance past cple as Ladies dance in between cple & both turn R to face cple, all set & turn RH

41-48 All dance parallel reels of 4

49-56 1s & 3s dance a full Fig of 8 round the standing 2s/4s

1s & 3s dance LH across, 1s & 3s dance back to places (Men round & Ladies through the standing 2s & 4s)

65-96 2s & 4s repeat 33-64

97-104 All Promenade anticlockwise

105-120 Men dance in front of ptnr & behind next Lady, into LH across, dance in front of Lady opp own partner & behind next L into LH across & back to pl

IAN POWRIE'S FAREWELL TO 128 J **AUCHTERARDER** Square Set LADIES LADIES ALL (22 3 8 RA RA **PROM** 1 (4 A) clockwise ALL 13 2 1 1 STR LA R 3 3 3 4 32 bars ALL MEN MEN €2 Ø 4 3 (8) (8) **PROM** LA LA ত্ত 2 (4) 4 P

Bill Hamilton, Ian Powrie's Farewell to Auchterarder

4C/4C square set

121-128 All circle 8H round to the right & back (popular variation - 8 hands all the way round to right)

5 CADGERS IN THE CANONGATE R48 · 3/4L

Walsh (18C): RSCDS IX 10 · Crib: MiniCribs · Diagram: Keith Rose's Diagrams

1-8 Is dance reels of 3 on opposite sides (1M crosses to give RSh to 2L & 1L crosses down giving LSh to 3M)
9-16 Is dance reels of 3 on own sides (1L crosses to give RSh to 2L & 1M crosses down giving LSh to 3M)

17-24 1s set to 2L, set facing down, set to 2M & back to places

25-32 1s+2s set & dance RH across 1/2 way, set & dance LH back to places

33-40 1s cross RH, cast 1 place & turn LH 1.1/2 times to own sides

41-48 2s+1s dance R&L

CADGERS IN THE CANONGATE 8x48 R 12 1 **(1)** 2 T D Œ 1 1 S RA S LA RL S S S S

3C/4C longwise set.

6 THE ROBERTSON RANT S80 · 4S

Mrs Douglas Winchester: RSCDS XXXIX 8 · Crib: MiniCribs · Diagram: Keith Rose's Diagrams

1-8 All circle 8H round & back

9-16 All Ladies dance RH across 1/2 way & turn opposite Man LH, all Ladies dance 1/2 RH across & turn partner LH

17-24 1s+3s dance reel of 4 (Ladies start by passing LSh as Men set)

25-32 All set (HS) to corners, turn 2H twice

2s+4s dance reel of 4 with Ladies starting by passing I Sh

41-48 All set (HS) to corners, turn 2H twice

49-56 All Ladies circle left to face partners (Ladies BtoB), set to & turn partners 2H

57-64 All Men circle right to face partners (Men BtoB), set to & turn partners 2H

65-72 All dance Grand Chain

73-80 All Allemande anticlockwise

THE ROBERTSON RAN				IT Square Set					80 S
	WOMEN	ALL		S	S ↑ ①	313	AL	L	2 4
8	RA	T _L	R	① ① ③ S ↑	-3 -3 S	6 bars	HS	T _{B2}	R 16 bars
WOMEN		ALL	МЕ		ALL	ALL		ALL	
4	\$ \$ \bar{\bar{\bar{\bar{\bar{\bar{\bar{	S T _B		4	S T _B	CHA	ΔIN		ROM mande Hold)

Mrs Douglas Winchester, 1949, RSCDS Book 39

4C/4C square set.

7 SOUTH FROM OBAN J40 · 3/4L

Shirley M Shields: Leeds Branch Anniversary Book · Crib: MiniCribs

- 1-8 1L+2L lead thru partners, cast back to place & pass RSh to change places & cross RH with opposite partner
- **9-16** 1M+2M repeat (2s at top)
- 17-24 2s+1s dance RH across, 1s lead up & cast while 2s cast & lead up
- 25-32 1s+3s dance LH across, 1s cast & lead up while 3s lead up & cast
- 2s+1s+3s dance reel of 3 on sides (1s dancing out & up to begin)

8 THE IRISH ROVER R32 · 3/4L

James B Cosh: Twenty Two SCD and Two Others · Crib: MiniCribs · Diagram: Keith Rose's Diagrams

- 1-8
 1s dance down below 3s & cast up to 2nd place own sides, 1L dances RH across with 2s while 1M dances RH across with 3s
- 9-16 1s dance 1/2 diagonal reel of 4 with 1st corners, 1/2 reel with 2nd corners & 1/2 turn LH in centre to face 1st corners
- 17-24 1s dance reels of 3 across giving LSh to 1st corners ending in 2nd place own sides

25-32 Is dance Diag R&L (1M crossing down & 1L crossing up to start)

9 PROGRAMME ITEM - interval

10 MRS STEWART'S JIG J32 · 3/4L

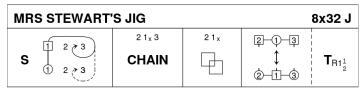
Frans Ligtmans: RSCDS XXXV 1 · Crib: MiniCribs · Diagram: Keith Rose's Diagrams

1s set, 1L followed by partner casts 2 places, 1L crosses (below 3s) & casts up on Men's side to 2nd place facing down while 1M dances round 3L & up the middle to 2nd place Ladies side facing down

9-16 2s+1s+3s dance Grand Chain, end with 2M & 1M facing out

17-24 2s+1s dance Ladies Chain

25-32 2s+1s+3s Adv+Ret for 2 steps & 1s turn 1.1/2 RH to own sides



Frans Ligtmans, 1986, RSCDS Book 35

3C/4C longwise set.

11 **NONE SO PRETTY** R40 - 3/4L

Thomas (19C) Wilson: RSCDS XIX 1 · Crib: MiniCribs · Diagram: Keith Rose's Diagrams

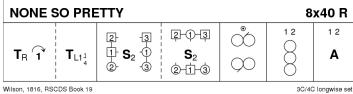
1s turn RH, cast to 2nd place & turn LH (L ending between 2s across the dance & M between 3s)

2s+3s set twice while 1s set once & petronella turn to 9-16 2nd place opposite sides & all set twice on sides

2s+1s+3s dance RSh reels of 3 on sides 1s giving 17-24 RSh to 2nd corners & end BtoB between 2s for reel of 4 across

25-32 1s+2s dance reel of 4 across (ending in centre for Allemande 1s at top)

33-40 1s+2s dance Allemande



3C/4C longwise set.

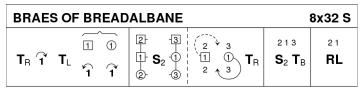
12 THE BRAES OF BREADALBANE S32 · 3/4L

Skillern: RSCDS XXI 7 · Crib: MiniCribs · Diagram: Keith Rose's Diagrams

1s turn RH cast 1 place, turn LH & 1L casts up as 1M 1-8 casts down to form lines of 3 across facing each other 9-16 1L+2s & 1M+3s set twice then 1s cast back to 2nd

places & turn RH ending on own sides 17-24 2s+1s+3s set twice & turn partners 2H

25-32 2s+1s dance R&L



Skillern, 1795, RSCDS Book 21

3C/4C longwise set.

ALL THE EIGHTS 13 J32 · 3/4L

Brenda Burnell: The Leeds Golden Collection · Crib: MiniCribs

- 1s cross down to dance reflection reels of 3 on opposite sides (6 bars), 1s dance down the middle to face to face 3M in prom hold as 1-8 2s dance up to 1st place
- 9-16 1s dance a diagonal RSh reel of 3 with 2nd corners to end facing Man's 1st corner
- 17-24 1s dance a diagonal LSh reel of 3 with 1st corners
- 1s lead down, cross over below 3s, cast up to 2nd place, dance up between 2s & cast to 2nd place 25-32

14 **NOTTINGHAM LACE** R96 · 4S

Jenny Bradley: Nottingham Lace · Crib: MiniCribs · Diagram: Keith Rose's Diagrams

PART 1

All dance 1/2 Grand Chain & set to partners, 3/4 turn 1-8 RH to end with Ladies in centre for LH across

9-12 Ladies dance LH across 1/2 way while Men dance 1/4 way round clockwise, Ladies 1/2 turn nearest Man RH

13-16 Men dance LH across 1/2 way while Ladies dance 1/4 way round clockwise & all 1/2 turn partners RH

17-24 All repeat bars 9-16 to original places **NOTTINGHAM LACE** 96 R Square 2 ALL ALL ALL -4 -3) 33110 10 **-4**3 $T_{R_2^1}$ CHAIN S TR3 T_{R^1} R R Ů Į.A ॒ 1∕A (T_R3) 2 4 ALL 24 **1223** 3 3 4 4 8 R R 1443 3 -(3) S 4 4 bars 1-24 , Nottingham Lace

4C/4C square set

PART 2

25-32 1L & 3M change places RH, cast behind 4s & change

places RH to join end of line while 1M & 3L dance similarly behind 2s, all set

All Adv+Ret, 1s+2L+4M also 3s+2M+4L circle 4H round to left to end in line across (1s & 3s in centre of line) 33-40

All Adv+Ret, circle 8H round 1/2 way to end in Sq.Set opposite to original places 41-48

PART 3

49-72 Repeat PART 2 with 2s & 4s as dancing couples, all ending in original places

PART 4

73-96 Repeat PART 1

15 MISS CATHERINE ANN S32 · 3/3L

David G Queen: Queen Collection of SCD Vol 1 · Crib: MiniCribs

1-8 1L+2L Set+Link while 1M+2M Reverse Set+Link, 1s dance 1/2 Fig of 8 round 2s

9-16 1M+3L Set+Link while 1L+3M Reverse Set+Link, 1s dance 1/2 Fig of 8 round 3s

17-24 2s+3s+1s petronella turn into centre & set to partners, 1/2 turn 2H & petronella turn back to sides for...

2s+3s+1s circle 6H round & back 25-32

MAJOR IAN STEWART J32 · 3/4L 16

John Drewry: RSCDS XXXV 4 · Crib: MiniCribs · Diagram: Keith Rose's Diagrams

1-8 1s+2s 1/2 turn partners RH & dance RH across 1/2 way, 2s+1s full turn partner RH ending with 2s at top & 1s in 2nd place

9-16 2s+1s+3s dance reels of 3 on own sides (1L dances in & up as 1M dances in & down to start) & 1s end facing 1st corners

1s set to 1st corners then to each other across the 17-24 dance, set to 2nd corners & Petronella turn to 2nd place own sides

MAJOR IAN STEWART 8x32 J Hello-Goodbye 12 213 213 (6) s's 's t₀ TR1 RA T_{R} $\circ \bigcirc$ 6 slip steps Cross R fool to 213 John Drewry, 1986, RSCDS Book 35 3C/4C longwise set

25-32 2s+1s+3s circle 6H round to the left for 6 steps, pivot & chase back to places

17 THE DEIL AMANG THE TAILORS R32 · 3/4L

RSCDS XIV 7 · Crib: MiniCribs · Diagram: Keith Rose's Diagrams

1s+2s set & dance RH across 1/2 way, set & dance 1-8 LH across 1/2 way back to place

9-16 1s lead down the middle & back to top

1s+2s dance Allemande 17-24

2s+1s+3s circle 6H round & back 25-32

THE DEIL AMANG T	8x32 R		
S RA S LA	$\stackrel{\longrightarrow}{\longleftarrow}$	Α	6

Davies Collection, RSCDS Book 14

3C/4C longwise set

PROGRAMME ITEM - extras 18

19 THE MACHINE WITHOUT HORSES J32 · 3/4L

Rutherford: RSCDS XII 12 · Crib: MiniCribs · Diagram: Keith Rose's Diagrams

1-8 1s set, cast & dance RH across with 3s
9-16 1s set, cast up & dance LH across with 2s
17-24 1s followed by 2s dance down, cast up behind 3s.

7-24 1s followed by 2s dance down, cast up behind 3s, in & dance up to top & 1s cast back to 2nd place

25-32 2s+1s dance R&L

THE MACHINE WITHOUT HORSES 8x32 J						
1 3	1 2	(1 2/3)	2 1			
S T RA	S T LA		RL			
		(1) (2) (3)				

Rutherford, 1772, RSCDS Book 12

3C/4C longwise set.

20 THE SAILOR R32 · 3/4L

RSCDS XXIV 4 · Crib: MiniCribs · Diagram: Keith Rose's Diagrams

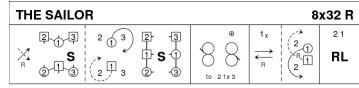
1-8 1s cross down RH to face out between 2s & 3s giving hands to each corner & set, 1s cast round 1st corner to form lines of 3 across with 2s/3s & 2s+1s+3s set
9-16 1s (turning to right) dance RSh reels of 3 across & 1s

end passing LSh to 2nd place on opposite sides

17-24

1s lead down for 2 bars & lead up, cross at the top & cast to 2nd place on own sides

25-32 2s+1s dance R&L



RSCDS Book 24 3C/4C longwise set.

21 ROUGEMONT CASTLE

Duncan Brown: RSCDS XLVIII 12 · Crib: MiniCribs · Diagram: Keith Rose's Diagrams

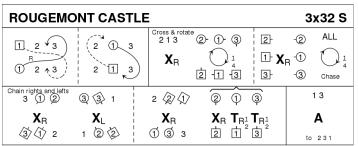
S32 · 3/3L

1-8 1s lead down to bottom & cross to cast up to 2nd pl on opp sides, 1s dance 1/2 Fig of 8 (L up round 2s, M down). 2 1 3

9-16 All cross RH & chase clwise 1/4 way into lines across, all change places with partner RH & chase clwise to opp sides. (3)(1)(2)

17-24 1s change places RH with person diagonally to right & new centre couple LH with person diag left, new centre cple RH diag right & 2s (at top) cross RH as 1s & 3s 1/2 turn RH into Alemande hold

25-32 1s+3s dance Allemande. 2 3 1



Duncan Brown, Exeter Branch 40, RSCDS Book 48

3C/3C longwise set.