Leeds Scottish Country Dance Club Saturday 9th May 2015

Cookridge Village Hall 7-00pm to 10-00pm

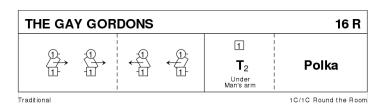
Music: All the best bands MC: Don Andrews

1 GAY GORDONS X16 · 1RR

A Guide to Scottish Country Dancing · Crib: Eric Ferguson's SCD Cribs · Diagram: Keith Rose's Diagrams

Circle, all C face cclw.

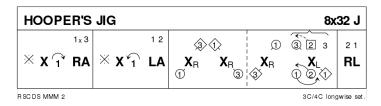
- 1- March 4 steps in Allemande hold (L.R.L.R). swiveling R on 4th step, to face clw | March 4 steps backward (L.R.L.R.) ; repeat
- 9- M marches (or dances) 8 steps forward, while{4} P advances swiveling R under his up-raised right arm ; Take ballroom hold and polka (or waltz), finishing in original position, ready to repeat



2 HOOPER'S JIG J32 · 3/4L

Miss Milligan's Miscellany of Scottish Country Dances · Crib: Eric Ferguson's SCD Cribs · Diagram: Keith Rose's Diagrams

- 1- All clap, 1c cross Rsh and cast off one (2c up) ; 1c+3c RHA
- 9- All clap, 1c cross back Rsh, cast up to own place (2c down) ; 1c+2c LHA
- 17- 1M+3W change places RH | 1W+3M change RH, while{} 1M+3W dance a Rsh loop ; 1M+3W cross back RH while{} 1W+3M loop | 1W+3M cross back LH, 1W to 2pl, while{} 1M casts to 2pl (2c up)
 25- 2c+1c R&L



3 GALLOWAY HOUSE R32 · 2/4L

RSCDS Graded 5 · Crib: Eric Ferguson's SCD Cribs · Diagram: Keith Rose's Diagrams

- 1– 1c cast off behind own lines, turn out and back to
- place 9– 1c+2c circle4 and back
- 17– 1c turn RH | cast off (2c up) ; turn LH
- 25- 2c+1c R&L

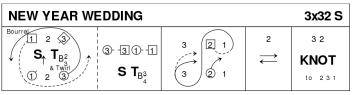
| GALLOWAY HO | DUSE | | | 8x32 R |
|-----------------------|------|---------------------------------------|--------------|--------|
| * | 1 2 | | | 2 1 |
| (1) 2 3 4 $(1) 2 3 4$ | 4 | $\mathbf{T}_{R} \stackrel{\frown}{1}$ | ¦ T ∟ | RL |

RSCDS Graded Book

2C/4C longwise set

4 NEW YEAR WEDDING S32 · 3/3L

Carol Howe: Coast to Coast with Scotch Mist - Diagram: Keith Rose's Diagrams

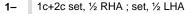


Carol Howe, Coast to Coast with Scotch Mist

3C/3C longwise set.

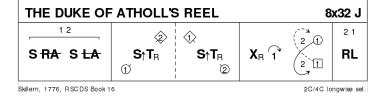
5 THE DUKE OF ATHOLL'S REEL J32 · 2/4L

Skillern: RSCDS XVI 3 · Crib: Eric Ferguson's SCD Cribs · Diagram: Keith Rose's Diagrams



- 9- 1M+2W set advancing, turn RH ; 1W+2M repeat
- 17- 1c cross RH, cast off (2c up) ; 1/2 Fig8 up round 2c

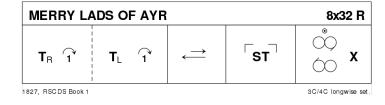
25- 2c+1c R&L.



6 MERRY LADS OF AYR R32 · 3/4L

RSCDS I 12 · Crib: Eric Ferguson's SCD Cribs · Diagram: Keith Rose's Diagrams

| 1c turn RH, cast off one (2c up) ; turn LH, cast off one (3c up) |
|--|
| 1c lead down the middle (3c down) ; and up to face 1cnrs |
| 1c set to and turn corners |
| 2c+1c+3c Reel3 in sidelines (Lsh to 1cnr) {6} ; 1c cross (2,1,3) |
| |

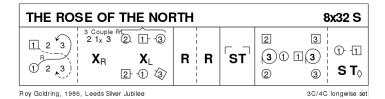


7 THE ROSE OF THE NORTH S32 · 3/4L

Roy Goldring: Silver Jubilee 25 · Crib: Eric Ferguson's SCD Cribs · Diagram: Keith Rose's Diagrams

| 1-4 | 1c lead down, cross below 3c and cast up into 2plx |
|------|---|
| | (2c up) |
| 5-16 | 2c+1c+3c R&L for 3 couples |
| 17– | 1c set to and turn corners, to finish BtoB in the centre, |
| | 1M facing up, 1W facing down |
| 25– | 1M+2c & 1W+3c Circle3 L (at end 1c pull Rsh back to |

face P) ; 1c set, petronella to 2pl



8 THE CRANBERRY TART J32 · 3/4L

Terry Glasspool: Dances from the Seven Year Itch · Crib: Eric Ferguson's SCD Cribs · Diagram: Keith Rose's Diagrams

- 1-16 Fugue: 1M set | cast (2M up); set | petronella to between 3c;; set with 3c | advance with 3c; retire with 3c | advance alone _ while{16}_ 1W waits {2} and then repeats 1M's [1-14], dancing with 2W and 2c, on [16] 1W pivots R to give Rsh to 2W
 17- 1W with 1M following Reel3 across with 2c, finish (2,1,3)
 - 25– Parallel Reels3 on own sides, 1c Rsh to 3c (2,1,3)

THE CRANBERRY TART 8x32 J 213 2 2 1: S S T₀ S Þ () ①: S S T∧ S £ 3C/4C longwise set Terry Glasspool, 7 Year Itch

9 THE EIGHTSOME REEL R464 · 4S

RSCDS II 12 · Crib: Eric Ferguson's SCD Cribs · Diagram: Keith Rose's Diagrams

Part A

| 1– | All C circle8 and back |
|-------|---|
| 9– | 1W+2W+3W+4W RHA, holding P LH ; all C veer right |
| | NHJ to bring M to the middle for LHA back to places, |
| | M holding P RH. |
| 17– | All C set to partners twice ; turn partners once BH, to |
| | finish facing partners in original places |
| 25-40 | All C G-Chain (2 skip change par hand) to own |

places, finishing facing the centre (no polite turn)

Part B

- 1– 1W moves to centre, and dances alone (any suitable
 - reel steps) while{} 1M+2c+3c+4c circle7 and back
- 9- 1W sets to and turns P BH ; sets to and turns opposite M (3M) BH
- 17- 1W+1M+3M Reel3, 1W starts with Lsh to 1M, 1W stays in the centre at the end
- 25– Repeat bars 1-8
- 33- 1W sets to and turns M on right (4M) BH ; sets to and turns opposite M (2M) BH
- 41- 1W+4M+2M Reel3, 1W starts with Lsh to 4M, at the end 1W resumes her original place, and 2W moves into the centre

Repeat part B 7 times, with 2W, 3W, 4W, 1M, ... 4M each in turn in the centre. On bars 9- the W/M in the centre first sets to the P, then to the opposite M/W. In bars 33- the W/M first sets to the M/W on the L (seen from inside) of her/his original position, then the M/W opposite. repeat part A

10 PROGRAMME ITEM – Interval

| EIGHTS | SOME REEL | Sq | uare | 464 R |
|---------------|-----------------------------------|----|---|-------------------------------|
| Introduction | @- | -2 | ALL | |
| 8 | 01-33 -4 RA | | S ₂ T _B | CHAIN 16 bars 40 |
| 1 inside | | | , 1020 | A Introduction |
| | ST _B ST _B | | חןיי | R 41-88 Bars 1 - 40 |
| 1870, RSCDS B | ook 2 | | | 4C/4C square set. |

11 THE JUBILEE JIG J32 · 3/4L

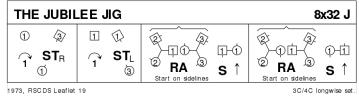
RSCDS: The Leaflet Dances with Music · Crib: Eric Ferguson's SCD Cribs · Diagram: Keith Rose's Diagrams

- 1M casts off one (2M up) | 1M+3W set (not 1advancing); turn RH to own side
- 1W casts off one (2W up) | 1W+3M set ; turn LH (to 9_
- 2,1,3)2c+1W & 1M+3c RHA, 1c finish in centre LHJ, facing
- 17_ opposite sides ; 1c set | dance out to opposite side (2, 1x, 3)
- 1M+2c & 1W+3c RHA, 1c finish in centre LHJ facing 25own sides ; 1c set | dance out (2,1,3).

12 PETRONELLA R32 · 2/4L

RSCDS I 1 · Crib: Eric Ferguson's SCD Cribs · Diagram: Keith Rose's Diagrams

- 1c Petronella Turn | set ; repeat (1x,2) 1-
- Repeat (1,2) 9-
- 1c lead down the middle and up 17-
- 1c+2c Poussette (2,1) 25-

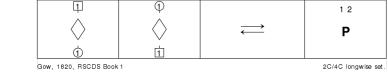


PETRONELLA

LADIES' FANCY

8x32 R

8x32 J



THE BRAES OF BREADALBANE 13 S32 · 3/4L

Skillern: RSCDS XXI 7 · Crib: Eric Ferguson's SCD Cribs · Diagram: Keith Rose's Diagrams

- 1c Turn RH, cast off (2c up) ; turn LH, 1M/1W cast L 1-(down/up) to between 3c/2c 9_ Set twice in lines of 3 across ; 1c cast back and Turn
- RH to (2,1,3)
- All set twice in sidelines ; turn partners BH 17-
- 25– 2c+1c R&L

| BRAES OF BREADALBANE 8x32 S | | | | |
|--|---|------------------------------|-----------|--|
| $T_{R} \stackrel{\sim}{1} T_{L} \stackrel{\sim}{\underset{\begin{array}{c} \uparrow \\ 1 \end{array}}{1}} T_{L}$ | $\begin{array}{c c} \hline 2 \\ \hline 1 \\ \hline 2 \\ \hline 2 \\ \hline 2 \\ \hline 2 \\ \hline 3 \\ \hline 3 \\ \hline 1 \\ \hline 1 \\ \hline 1 \\ 2 \\ \hline 3 \\$ | 213 S 2 T B | 2 1 RL | |
| Killern, 1795, RSCDS Book 21 3C/4C longwise set. | | | | |

14 LADIES' FANCY J32 · 2/4L

RSCDS XIII 12 · Crib: Eric Ferguson's SCD Cribs · Diagram: Keith Rose's Diagrams

- 1– 1M+2W turn RH, to places ; 1M+1W 11/2 LH turn (1c may use BH on [7-8] as 2W steps up) to face down in line across 1W+1M+2W 2W+1M+1W down the middle and up (1M hands 1W 9_
- across in front as 2M joins in behind him for) 17– 1c+2c RHA. LHA
- 25– 1c+2c Poussette.

| EXBIEC 1 | | | | | |
|------------------|---------------------------|----|-----|-------|---------------|
| Ŷ | | 2- | 1 2 | 12 | |
| ⊕ T _R | $\mathbf{T}_{L1_{2}^{1}}$ | | RA | LA | Р |
| R SC DS Book 13 | | | | 2C/4C | longwise set. |

15 **HIGHLANDER'S FAREWELL** R32 · 3/4L

Rod Downey: They Stole my Wife From Me Last Night · Crib: Eric Ferguson's SCD Cribs

- 1c set | cast (2c up) ; cross Lsh | cast R round 1cnr to face up/dn between end Cs 1-
- 1c set advancing | Highland style Tulloch Turn (L arms raised) and pivot R to face opp. side 9–
- 2c+1W & 1M+3c RHA, 1c pass Rsh into ; 2c+1M & 1W+3c LHA, and 1c face 1cnr 17_
- Cnrs Pass and Turn (2,1,3) 25–

16 **NEIDPATH CASTLE** S32 · 3/3L

Derek Haynes: RSCDS XXII 9 · Crib: Eric Ferguson's SCD Cribs · Diagram: Keith Rose's Diagrams

| 1– | All set | all turn BH twice | all set |
|----|---------|-------------------|---------|
| | | | |

- 9_ G-Chain (1c coss to start)
- 17– 1c Fig8 on own side round 2c+3c, starting inwards.
- On [24] 1c+2c dance in for
- 25-1c+2c 1/2 Poussette, on [28] 1c continue slow turn and 3c dance in ; 1c+3c 1/2 Poussette (2,3,1)

| NEIDPATH | CASTLE | | | 3x32 S |
|---------------------|--------|-------|-----|--------|
| ALL | ALL | | 1 2 | 13 |
| S T _{B2} S | CHAIN | 1 2 3 | ₽ | ₽ |

Derek Haynes, RSCDS Book 22

3C/3C longwise set.

17 THE WILD GEESE J32 · 3/4L

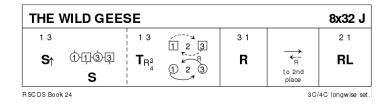
RSCDS XXIV 3 · Crib: Eric Ferguson's SCD Cribs · Diagram: Keith Rose's Diagrams


- 1c+3c set advancing to midline with P on R | BiL ; 1c 1turn ¾ RH and cast off to 3pl while{4} 3c turn ¾ RH and lead to 1pl (3,2,1) repeat [1-8] from new positions (1,2,3) 9_
- 1c lead down the middle (2c up on [19-20]) ; and up 17– to (2,1,3)
- 25– 2c+1c R&L

THE REEL OF THE 51ST DIVISION R32 · 3/4L 18

James Edward McCartney Atkinson: RSCDS XIII 10 · Crib: Eric Ferguson's SCD Cribs · Diagram: Keith Rose's Diagrams

- 1c set | cast off two places (2c up) and lead up to 1_ 1cnrs 1c set to 1cnr | turn 1cnr RH and join LH in the middle 9-
- ; BiL | turn 11/4 LH to 2cnrs
- 17-Repeat with 2cnrs | cross to (2,1,3)
- 2c+1c+3c circle6 and back. 25-





PROGRAMME ITEM – Extras 19

20 **MR WILSON'S HORNPIPE** R32 · 3/4L

Thomas (19C) Wilson: RSCDS XVI 10 · Crib: Eric Ferguson's SCD Cribs · Diagram: Keith Rose's Diagrams

- 1-1c cast to 3pl while{} 3c set and dance to 1pl; repeat from new places, at end 1c face out then down (1,2,3)
- 1c facing 2c set and change places RH (with polite 9-
- turns) ; 1c turn LH 11/2 to face 1cnr
- 17– Turn CPCP, 1c finish in 2pl (2,1,3)
- 1c+3c circle4 L ; 2c+1c circle4 R (2,1,3). 25-

| $\begin{array}{c ccccccccccccccccccccccccccccccccccc$ | _ | 13 | 21 |
|--|---|----|----|
| $\begin{array}{ c c c c c c c c c c c c c c c c c c c$ | | 4 | 4 |

21 LINTON PLOUGHMAN J32 · 2/4L

RSCDS V 6 · Crib: Eric Ferguson's SCD Cribs · Diagram: Keith Rose's Diagrams

- 1– 1c+2c circle4 and back
- 1c+2c RHA ; LHA 9-
- 1c lead down the middle and up 17–
- 1c+2c Poussette. 25–

| THE LINTON PLOUGHMAN 8x32 J | | | | |
|-----------------------------|----------|--|---------------------|--|
| 1 2 | 1 2 | | 1 2 | |
| 4 | RA LA | | Р | |
| R SC DS Book 5 | | | 2C/4C longwise set. | |

22 THE MINISTER ON THE LOCH S32 · 3/3L

Roy Goldring: Magazine Dances 2005-2009 · Crib: Eric Ferguson's SCD Cribs · Diagram: Keith Rose's Diagrams

- 1_ 1c+2c Poussette
- 1c dance down 2 places, turn BH ; dance up 2 places, 9_ turn BH, open upwards and face out
- 1c+3c DblFig8 round 2c, 1c casting, 3c crossing up to 17– begin, 1c finish facing out for
- 1W+2W & 1M+2M turn EH 11/2; 1c+3c repeat (2,3,1) 25-

| THE MINISTER ON THE LOCH 3x32 S | | | | |
|---------------------------------|--|--------------------------|---|--|
| 1 2 | | 1 2 🕉 | 1-2 T R1 ¹ / ₂ | ፲–ਤੇ T ∟1 ¹ |
| P | $\rightarrow \mathbf{T}_{B} \leftarrow \mathbf{T}_{B}$ | 1 2 3 Double Figure 8 | $()-(2) \mathbf{T}_{L1_{2}^{1}}$ | ⊕-③ T _{R1¹₂} |

Roy Goldring, 24 Graded & Social Dances, RSCDS 4/2008

3C/3C longwise set.

