Christmas Tea Dance 16 December 2019 1.45pm to 3.45pm

Christmas Tea Dance 16 December 2019 1.45pm to 3.45pm, West Park United Reform Church, Spen Lane LS16 5BD. Music: Ian Slater, MC: Don Andrews

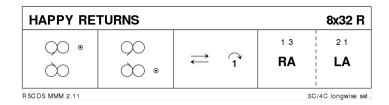
FAITH TEA

All dances will be walked

1 HAPPY RETURNS R32 · 3/4L

Miss Milligan's Miscellany of Scottish Country Dances · Crib: E-cribs · Diagram: Keith Rose's Diagrams

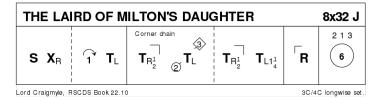
- 1- 1c+2c+3c Mirror Reels3 in sideline, 1c crossing
- **9–** Repeat, 1c crossing back to own side
- 17- 1c lead down middle {3} and up, cast to 2pl (2c up)
- 25- 1c+3c RHA flowing into ; 2c+1c LHA



2 THE LAIRD OF MILTON'S DAUGHTER J32 · 3/4L

Craigmyle: RSCDS XXII 10 · Crib: E-cribs · Diagram: Keith Rose's Diagrams

- 1- 1c set, cross RH; cast off (2c up), turn LH to 1cnrs
- 9- Corners' chain: 1c+1cnrs turn ½ RH | 1cnrs turn LH; 1c+1cnrs turn back RH ½ | 1c turn LH 1¼ to 2cnrs
- 17– Repeat with 2cnrs, 1c crossing LH to 2pl
- 25- 2c+1c+3c circle6 and back



3 BACK TO THE FIRESIDE R32 · 3/4L

Roy Goldring: RSCDS XXXVIII 4 · Crib: E-cribs · Diagram: Keith Rose's Diagrams

- 1- 3c followed by 1c dance down the middle | set; dance up the middle, 1c cast off to 3pl while{2} 3c dance up to 1pl (3,2,1)
- 9- »pick-up chain«, from below: 1c cross RH, 1c+2c change places LH; 1c+3c change places RH while{2} 2c cross RH; 1c cross LH while{2} 3c+2c change places LH (to 1, 2x, 3)
- **BACK TO THE FIRESIDE** 8x32 R 2-1 3-12 1 3 -2 → s \mathbf{X}_{R} \mathbf{X}_{L} $\boldsymbol{X}_{\text{R}}$ \mathbf{X}_{L} 2-1 3-112 1 3-2 213 2 1 3 1 2 T_{R} 1 2 Roy Goldring, RSCDS Book 38.4 3C/4C longwise set
- 17– 1c+2c set advancing to join NH in a circle | releasing hands, 1c+2c Petronella one place R; Set NHJ | repeat petronella, to sidelines (2,1x,3)
- 25- 1c ½ Fig8 L (W up, M down); All turn RH (2,1,3)

4 TRIPLE HAPPINESS S32 · 3/3L

Yoshiki Oyama: RSCDS LII 10 · Crib: E-cribs · Diagram: Keith Rose's Diagrams

- 1-- 1c A&R{1+1} taking (or shaking) RH briefly | turn LH ½ facing down; cross LH between 2c and cast up to 1pl
- **9--** 1c+2c The Knot, 1c finish facing 1cnrs (2,1,3)
- 17-- Corners Pass and Turn BH (2,1,3)
- 25-- All chase clw ½; turn BH ½, face each other | cast R to exchanged places (3,1,2)

| TRIPLE H | 3x32 S | | | |
|----------------------------------|--------|--------------|-------------------|---|
| | (2) | 1 2 | Corners Pass 2 | (3) (3) |
| T L¹ take R hands briefly | 1 2 | KNOT | Turn (2) 1 | T _B T _B T _B |
| 3 2 | | | 2 1 3 | 3 _x 1 _x 2 _x |
| 2 | | T B ₃ | \bigcirc | |
| | | | | -0/-01 |

1 3

3-

1

1

Yoshiki Oyama, 2016, HSCDS Book 52.10

THE AVIATOR

2

2

① · 🗓

3C/3C longwise set.

8x32 J

(L)

2 1 3

S

5 THE AVIATOR J32 · 3/4L

Carola Fischer: RSCDS LII 9 · Crib: E-cribs · Diagram: Keith Rose's Diagrams

- 1-- 1c lead down (2c up), on [4] 1W crosses in front and, 1M following, casts up (round any standing M), to finish 1c in 2pl facing 3W
- 9-- 3W+1c+2M Rsh lead-change diag. Reel3; 1M dancing the full reel, while for [13-16] 1W turns 3M LH to finish behind 1M, both on midline facing up
- 17-- 2W+1c+3M Rsh lead-change diag. Reel3; 1W dancing the full reel, **while**

Carola Fischer, 2011, RSCDS Book 52.9

1C change lead at end of ree

(3)



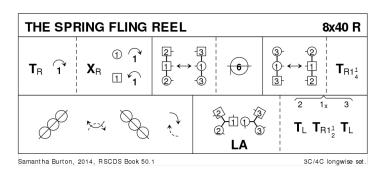
2 1

- for [21-24] 1M turns 3W LH to finish 1c in 2plx, 1W facing out
- 25-- 1c dance up (1W Rsh to 2M, 1M Rsh to 2W) | 1c dance Rsh round 2W to 2pl | All set.

6 THE SPRING FLING REEL R40 · 3/4L

Samantha Burton: RSCDS 50 1 · Crib: E-cribs · Diagram: Keith Rose's Diagrams

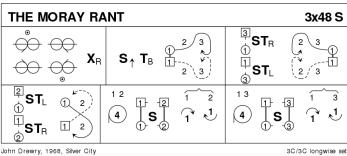
- 1-- 1c turn RH | cast off (2c up); cross RH and cast R into lines across (1W+2c face 1M+3c)
- 9-- All A&R up/down , Circle ½ L into lines across
- 17-- All A&R up/down; 1c turn RH 11/4 to face 1cnr
- 25-- 1c+1cnrs ½ diag Reel4 1c pass Rsh; repeat with 2cnrs, finish 1M below 1W
- 33-- 2c+1W & 1M+3c LHA; 2c+3c turn LH as 1c turn RH 1½ (2,1,3)



7 THE MORAY RANT S48 - 3/3L

John Drewry: Silver City Book of SCD · Crib: E-cribs · Diagram: Keith Rose's Diagrams

- Inveran reels(6) (1c cross down from top, cross up from bottom) | 1c cross RH to (1x,2,3)
- 9_ 1c set advancing | turn BH; dance down between 2c, cast behind 3c, finish BtoB between 3c facing opp. side
- 1M+3W & 1W+3M set & turn EH 3/4 (1c 17start out between 2c and 3c); 1c dance up, cast up behind 2c, finish BtoB between 2c facing opp. side



3C/3C longwise

- 25-1M+2W & 1W+2M set & turn EH ¾ (1c start out between 2c and 3c); 1c ½Fig8 round 2c to
- 33-1c+2c Circle4 L; 1c facing 2c NHJ set and 1c face up | 1c cast off while (2) 2c lead up (2,1,3)
- 1c+3c repeat [33-40] to (2.3.1) 41-

8 THE WILD GEESE J32 · 3/4L

RSCDS XXIV 3 · Crib: E-cribs · Diagram: Keith Rose's Diagrams

- 1c+3c set advancing to midline with P on R | BiL; 1c turn 34 RH and cast off to 3pl while {4} 3c turn 3/4 RH and lead to 1pl (3,2,1)
- 9– repeat [1-8] from new positions (1,2,3)
- 1c lead down the middle (2c up on 17-[19-20]); and up to (2,1,3)
- 25-2c+1c R&L

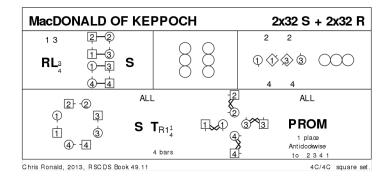
| THE WILD GEESE 8x32 . | | | | | | 8x32 J |
|-----------------------|-----------|----------------------------|-------|-----|----------------------|--------|
| 1 3 | | 1 3 | 1 2 3 | 3 1 | | 2 1 |
| S↑ | ்பு \$ | T _{R₄} | 1 2 3 | R | R to 2nd place | RL |

R SC DS Book 24.3

9 MACDONALD OF KEPPOCH M128 - 4S

Chris Ronald: RSCDS XLIX 11 · Crib: E-cribs · Diagram: Keith Rose's Diagrams

- 1c+3c ³/₄ R&L to BtoB facing sides | all
- 9--Parallel Reels4 across, 1c+3c finish half way the last left pass, in a line up and down the set
- 17--1c+3c Lsh Reel4, 1W+3W pass Rsh in middle to start, to finish in original places
- 25--All set to P | all turn P RH 11/4 | all in promhold chase cclw ¼ (2,3,4,1)



The first two turns are in Strathspey time, the second two are in Reel time.

10 THE REEL OF THE ROYAL SCOTS R32 · 3/4L

Roy Goldring: The Leaflet Dances with Music · Crib: E-cribs · Diagram: Keith Rose's Diagrams

- 1W+2W (1M+2M) turn LH (RH) ½, finishing 1c BtoB in 2pl | All set as in DTr; 1W+3W (1M+3M) turn RH (LH) 1/2 | 2c+3c+1c set as in DTr
- 9-1c followed by 3c dance up between 2c, cast off; dance NHJ down through 3pl, cast up to face 1cnrs, 3c looping into 3pl
- 17-1c turn 1cnrs RH, pass Rsh (cnrs dance for {4}); turn 2cnrs RH (same), and cross Rsh to (2,1,3)
- All circle6 and back 25-

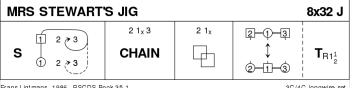
| $\begin{array}{c ccccccccccccccccccccccccccccccccccc$ | THE REEL OF THE ROYAL SCOTS 8x32 F | | | | | | | |
|---|------------------------------------|--------------------|-----------------------------|----------|--|--|--|--|
| $\begin{array}{c ccccccccccccccccccccccccccccccccccc$ | 1-2 T L1 | 2 3 | 1-3 T _{R1} | 2 1 | | | | |
| | ①—② T R ₂ | 2 3 | ①—③ T L ₂ | S | | | | |
| 2 3 9 IR IR | 2 3 1 2 3 1 | T _R ∕≈∡ | T _R | 2 1 3 | | | | |

PROGRAMME ITEM – Extras

J32 · 3/4L 12 MRS STEWART'S JIG

Frans Ligtmans: RSCDS XXXV 1 · Crib: E-cribs · Diagram: Keith Rose's Diagrams

- 1c set | 1W casts, 1M following, round 3W, 1W dances up round 3M and 1M dances up the middle, 1c face 3c (2c up on 7-8) (2,1x,3)
- 2c+1c+3c G-Chain (2c cross), 2M+1M 9– finish facing out
- 17-2c+1c L-Chain
- 25- 2c+1c+3c A&R; 1c turn RH 1½ to (2,1,3)



Frans Ligtmans, 1986, RSCDS Book 35.1 3C/4C longwise set.