Hogmany Dance 2019

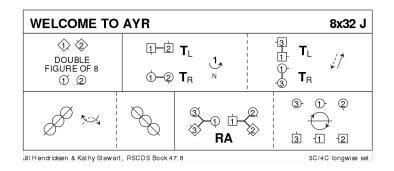
Hogmany Dance Friday 27 December 2019, West Park United Reformed Church, Spen Iane, LS16 5BD

Music Ian Slater MC: Don Andrews

1 WELCOME TO AYR J32 · 3/4L

Jill Hendricksen/Kathy Stewart: RSCDS XLVII 8 · Crib: E-cribs · Diagram: Keith Rose's Diagrams

- 1- 1c+2c DblFig8, 1c crossing down to start, at end 2c face out
- 9- 1c+2c turn EH 1¼ on side (2c to 1pl) and 1c face down NHJ; 1c dance down and turn 3c EH, 3c finish in 3pl and 1c facing 1cnr
- 17- 1c+1cnrs ½ diag. Reel4 and pass Rsh ; repeat with 2cnrs, 1c finish on midline Lsh to Lsh facing own side
- **25–** 3c+1M & 1W+2c RHA (3x,1x,2x) ; All chase clw ½ round (2,1,3)



2 LINKS WITH ST PETERSBURG J32 · 3/4L

Malcolm Brown: RSCDS XLVI 10 · Crib: E-cribs · Diagram: Keith Rose's Diagrams

- 1- 1c+2c S&Link, finish 2c facing 1c NHJ ; S&Link to (2x,1x,3)
- **9–** 1c, 2c following, dance down {3}, change sides with NHJ, W passing above M and under his arm, 2c+1c dance up to (2,1,3), 2c facing out

LINKS WITH	ST PETERS	BURG	8x32 J
	2 _x 1 _x 2 1		
S S & LINK & LINK	N N N L under M arm	₽-1 T L 1-3 T R	S'S'S T _◊
Alacolm Brown, 2009, R	SCDS Book 46 10		3C/4C longwise set

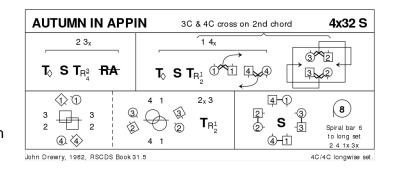
- 17– 2c turn 1c EH on sides ; 1c turn 3c EH, 1c finish BtoB facing 1cnr
- **25–** SetH&G , petronella to (2,1,3)

3 AUTUMN IN APPIN S32 · 4/4L

John Drewry: RSCDS XXXI 5 · Crib: E-cribs · Diagram: Keith Rose's Diagrams

On 2nd chord 3c+4c change sides to 1,2,3x,4x. Centro-symmetrical dance.

- 1- 2c+3c Petronella Turn and set ; turn ³/₄ RH into ¹/₂RHA to form pairs in promhold facing out (3W+2M on M side ; 2W+3M on W side).
- 9- 1c+4c Petronella Turn | set ; ½ RH turn and Promenade clw to the side positions, forming a square set while {8} the pairs cast R | pass between end Cs ; Promenade clw to other end



- 17- 1c+4c ½ L-Chain across ; the pairs ½ M-Chain, finishing with a full RH turn to put M on the right
- of P (2c at top, 3c at bottom)
 25- All set | ½ circle8 L {3}, dance in on L foot into centre and all swivel R {1} | spiral out into longwise set (2,4,1x,3x)

4 THE CLANSMAN R32 · 2/4L

Derek Haynes: RSCDS XXXII 8 · Crib: E-cribs · Diagram: Keith Rose's Diagrams

- 1- 1c cross RH | cast off (2c up) ; 2c+1c 1/2 RHA | set to P (1,2x)
- **9–** 1c+2c R&L, finish with ³/₄ LH turn into line across, the W in the centre:
- 17- The Targe (1W+2W turn ¾ RH while {2} 1M+2M chase ¼ round cclw | 1M+2W & 1W+2M Turn LH ; repeat) finishing on sides (2,1x)
- 25– 2c facing 1c set | all set to P; 1c lead up, cross and cast to 2pl (2,1)

THE CLANSMAN				8x32 R
2 1 _x 1 2 _x		2-11		• ~ .
X _R 1 [°] RA S	RL 6 bars	L ³ 2(1)		R³ ②11♀11 ▲ T L
	TL₃	2 -1	2 1 _x	(21) B
\downarrow \rightarrow $\mathbf{T}_{R^3_4}$	4	S		

Derek Haynes, 1981, RSCDS Book 32.8

2C/4C longwise set.

5 JIM'S HABERDASHERY J40 · 3/4L

Alan Macpherson: Bannockburn 700 · Crib: E-cribs · Diagram: Keith Rose's Diagrams

- 1-- 1c+2c DblFig8, 2c begins out and up
- **9--** 1c+2c turn EH 1½ on sidelines ; cast off behind 3c and cross up to (2,1x,3)
- **17--** Mirror Reels3 on the sides, 1c starts out and up , At the end 1c cross to (2,1,3)

$\begin{array}{ c c c c c c c c c c c c c c c c c c c$	
$\begin{bmatrix} EIGHT \\ ① & 2 \end{bmatrix} \bigcirc 2 \begin{bmatrix} 0 & 3 \end{bmatrix} \bigcirc 0 \bigcirc 2 \\ \bullet & 2 \end{bmatrix} \bigcirc 2 $	$\begin{array}{c c} \text{version}_{2 \ 1 \ 3} & \text{original version}_{2 \ 1 \ 1} \\ \hline 1 & T_R & \text{original version}_{4 \ 1} \\ \hline 3 & 2 & \text{original version}_{4 \ 2} \\ \hline 1 & T_A \\ \hline 1 & T_A \\ \hline 2 & \text{original version}_{4 \ 1} \\ \hline 1 & T_A \\ $

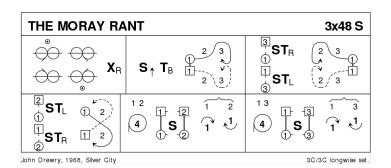
- 25-- Mirror Reels3 on the sides, 1c starts out and up, At the end 1c face up NHJ between 3c
- **33--** 1c dance to top, cast off ; All turn P RH (2,1,3)

The deviser prefers his original [33-40]: 1c dance up and turn 2c EH (2,1,3); 1c turn 3c other hand (2,1,3)

6 THE MORAY RANT S48 · 3/3L

John Drewry: Silver City Book of SCD · Crib: E-cribs · Diagram: Keith Rose's Diagrams

- Inveran reels{6} (1c cross down from top, cross up from bottom) | 1c cross RH to (1x,2,3)
- 9- 1c set advancing | turn BH ; dance down between 2c, cast behind 3c, finish BtoB between 3c facing opp. side
- 17– 1M+3W & 1W+3M set & turn EH ¾ (1c start out between 2c and 3c) ; 1c dance up , cast up behind 2c, finish BtoB between 2c facing opp. side

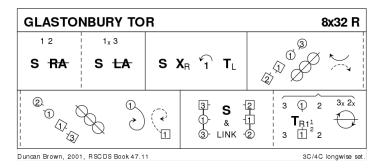


- **25–** 1M+2W & 1W+2M set & turn EH ³/₄ (1c start out between 2c and 3c) ; 1c ¹/₂Fig8 round 2c to (1,2,3)
- **33–** 1c+2c Circle4 L ; 1c facing 2c NHJ set and 1c face up | 1c cast off **while{2}** 2c lead up (2,1,3)
- **41–** 1c+3c repeat [33-40] to (2,3,1)

7 GLASTONBURY TOR R32 · 3/4L

Duncan Brown: RSCDS XLVII 11 · Crib: E-cribs · Diagram: Keith Rose's Diagrams

- 1- 1c+2c set | ½ RHA ; 1c+3c set | ½ LHA (2x,3x,1)
- 9- 1c set | cross RH ; cast up one (3c down) | turn LH to face 1cnr (pos)
- 17- ¹/₂ diag Reel4 with 1cnrs, pass Lsh ; ¹/₂ diag Reel4 with 2cnrs, 1c curve R into facing lines of 3 across, 1M at top, 1W at bottom
- **25–** All S&Link3 ; 1c turn RH 1½ **while{4**} cnrs chase clw ½ round (2,1,3)



8 MAJOR IAN STEWART J32 · 3/4L

John Drewry: RSCDS XXXV 4 · Crib: E-cribs · Diagram: Keith Rose's Diagrams

- 1- 1c+2c turn RH ½ into | ½ RHA into ; 2c+1c turn RH, 2c finish facing out (2,1,3)
- **9–** Opposing Reels3 on own sides (1c inwards, Rsh to 4cnr) 1c finish facing 1cnr, 2c+3c finish with loops
- MAJOR IAN STEWART 8x32 J Hello-Goodbye 12 21 213 213 3_x 1_x 2_x \bigcirc (6) £ S'S'S To T_{B1} RA T_B $\circ \bigcirc \bigcirc$ 6 slip ste Cross B f Chas to 213 John Drewry, 1986, RSCDS Book 35.4 3C/4C longwise set

- **17–** SetH&G to (2,1,3)
- **25–** Circle6 L {3}, cross R foot over L and chase back cclw to (2,1,3)

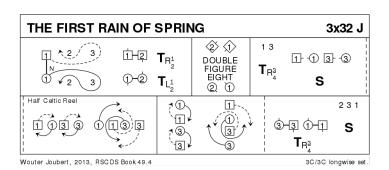
9 PROGRAMME ITEM – Supper

10 THE FIRST RAIN OF SPRING

J32 · 3/3L

Wouter Joubert: RSCDS XLIX 4 · Crib: E-cribs · Diagram: Keith Rose's Diagrams

- 1---1c dance down below 3c | cast up 1 place ; dance up to 1pl facing out | 1c+2c ¹/₂ turn EH, 2c face out
- 9---2c+1c DblFig8, 1c crossing up
- 1c+3c turn P RH ³/₄ and face P up/dn | 17-20 set:
- 21-28 (¹/₂ Celtic Reel) 1c+3c pass Rsh | "outers" chase 1/4 way clw while {2} "inners" turn (no hands) 3/4 Lsh to face same person ; repeat
- 29-32 1c+3c Turn P RH ³/₄ | all set

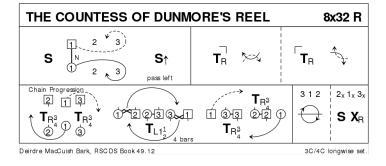


11 THE COUNTESS OF DUNMORE'S REEL R32 · 3/4L

Deirdre MacCuish Bark: RSCDS XLIX 12 · Crib: E-cribs · Diagram: Keith Rose's Diagrams

- 1c set | dance down (2c up) ; cast up 1--round 3c | set advancing to face 1cnr 9---1c turn 1cnr RH, pass Rsh; turn 2cns RH, pass Rsh to face out in 2pl (cnrs dance for $\{4\}$) (2,1,3)
- 17--[3C Chain Progression] 1c cast 1/4 clw round set while 2c & 3c Turn RH 34 2M+3W turn LH 11/2 while {4} the others promenade clw ¹/₂ round set | 3c+2c turn RH ³/₄ while 1c dance clw to 2pl (3.1.2) all chase 1/2 way clw; set | cross RH (2,1,3)

25--



3C Chain Progression was earlier known as Chaperoned Chain Progression

12 THE ORCHARDS OF CO. ARMAGH S32 · 3/3L

Jinty Anderson: Belfast Branch Platinum Anniversary Dances · Crib: MiniCribs · Diagram: Keith Rose's Diagrams

- 1-8 1M leading 2M+3M also 3L leading 2L+1L chase clockwise 1/2 round to opp sides (4 bars). All set. 1s+3s turn partners 3/4 RH into line up/down (Men facing down)
- 9-12 3s+1s dance 1/2 reel of 4, 1M+3L pass LSH to face 2s (1M+2M & 3L+2L facing), 1L+3M remain in centre at top/bottom

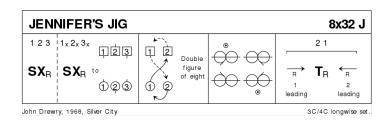
THE ORCHARDS OF CO. ARMAGH 3x32 S					
1-2-3- -0-2-3	3 _x 2 _x S	$1_x 3_x \ 1_x$ $\mathbf{T}_{R^3_4}$	3-31 - 		
1-13-(3	33	1-1	(<u>3_2-1</u>	312
		S	T _◊	(3 ² −1)	Τ _B
Jinty Anderson, Belfast Platinum Anniversary				3C/3C longwise set.	

- 13-16 1M+3L+2s dance 1/2 reel of 4 across, 1M & 3L pass LSh to face partners up/down set
- 1s+3s dance 1/2 reel of 4, 1M+3L pass LSh to face own partners. 3s+1s set, petronella turn to 17-24 own sides. 3 2 1
- 25-32 2s followed by 1s dance up to top, cast, 2s to 3rd place, 1s to 2nd place (4 bars). 3s+1s+2s turn partners 2H

13 **JENNIFER'S JIG** J32 · 3/4L

John Drewry: Bon Accord Book of Scottish Country Dances · Crib: E-cribs · Diagram: Keith Rose's Diagrams

- 1– 1c+2c+3c set | cross RH ; repeat & 2c face out
- 1c+2c DblFig8 (1c cross down), at end 9– 2c face out and up (1,2,3)
- 1c+2c+3c Inveran reels (1c cross 17– down, and cross up from the bottom, 2c+3c full reel3 on own side) (1,2,3)



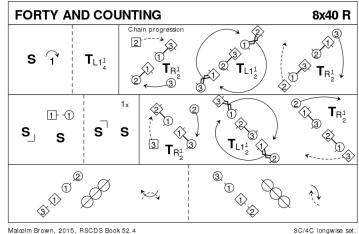
1c with 2c following lead down {3}, turn RH 1/2 {1}; turn on 1/2 moving upwards | 2c+1c lead up 25-(to 2, 1, 3)

FORTY AND COUNTING R40 · 3/4L 14

Malcolm Brown: RSCDS LII 4 · Crib: MiniCribs · Diagram: Keith Rose's Diagrams

- 1-8 1s set, cast (2s step up) & turn 1.1/4 LH to face 1st corners
- 9-16 1s dance Chain Progression for 3 couples on the diagonal: 9-10 1s change places RH with 1st corners while 2nd corners chase 1 place clockwise **11-14** 1st corners turn 1.1/2 LH in centre while 1s & 2nd corners promenade 1/2 round (corners on outside)

15-16 2nd corners chase 1 place back to place while 1s change places RH with 1st corners. 1s end facing 4th corners



Malcolm Brown, 2015, RSCDS Book 52.4

- 1s dance "Hello-Goodbye" setting ending facing 2nd corners 17-24
- 1s repeat Chain Progression for 3 couples with 2nd corners & end facing 1st corner positions 25-32
- 1s dance 1/2 diag reel of 4 with 1st corners, pass RSh & dance 1/2 diag reel of 4 with 2nd 33-40 corners ending in 2nd place own side

15 THE MINISTER ON THE LOCH S32 · 3/3L

Roy Goldring: Magazine Dances 2005-2009 · Crib: E-cribs · Diagram: Keith Rose's Diagrams

1 – 10	c+2c Poussette
---------------	----------------

- 1c dance down 2 places, turn BH; 9dance up 2 places, turn BH, open upwards and face out
- 17– 1c+3c DblFig8 round 2c, 1c casting, 3c crossing up to begin, 1c finish facing out for
- THE MINISTER ON THE LOCH 3x32 S 12 1-2 **T**_{R11} 1H3 $\mathbf{T}_{L1^{1}}$ 2 3 11 Ρ TΒ T_B 1 2 3 1-2 **T**L1¹ 1-3 **T**_{B1} Double Figure Roy Goldring, 24 Graded & Social Dances, RSCDS 4/2008 3C/3C longwise set
- 1W+2W & 1M+2M turn EH 1¹/₂ ; 1c+3c repeat (2.3,1) 25–

16 IAN POWRIE'S FAREWELL TO AUCHTERARDER

J128 · 4S

128 J

ALL

PROM

dockwise

24

R

32 bars

(8)

RA

33

4

C

LA

1 1

(8)

13

LA

IAN POWRIE'S FAREWELL TO AUCHTERARDER

RA

 \bigcirc

LA

11 (1)

3

4

3 Æ

4

(2 2) 3)

44)

AL L

S T_R

¥2 @

(T

3,

1

Bill Hamilton: 90 - Twelve anniversary dances celebrating ninety years of RSCDS Edinburgh Branch 13 · Crib: E-cribs · Diagram: Keith Rose's Diagrams

(8)

- 1--Circle8 L and back
- 9---All W pass in front of P, dance behind next M; RHA in the centre
- 17--All W cross in front of opposite M, dance behind next M; RHA, joining P for
- 25--All Promenade once round clw (but see note)
- 1c+3c (W following M) dance on 1 33-place clw and in (M round M, W round W) to face next couple ; set to and turn that person RH
- 41--Reels4 across
- 49--



ALL

PROM

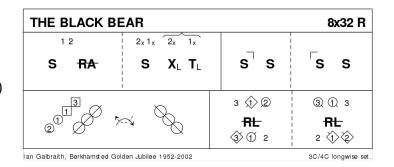
- 57--1c+3c LHA; 1c/3c dance out Lsh round 2c/4c (M round M, W round W) and cclw to places
- 2c+4c repeat bars 33-64 65--96
- All Promenade once round cclw 97--
- The Men repeat [9-24] cclw with LHA in the centre 105-120
- Circle8 RIGHT and back (see note) 121--

Note: This crib follows the current way of dancing. In the original instructions, the promenade [25-32] is cclw. Bill Hamilton said in 'hindsight' this promenade should be clw, but preferred not to change the official instructions. Bill disapproved of another variant, where the circle [121-128] is continued to the R only.

17 THE BLACK BEAR R32 · 3/4L

Ian Galbraith: Berkhamsted Strathspey and Reel Club Golden Jubilee 1952-2002 · Crib: E-cribs · Diagram: Keith Rose's Diagrams

- 1– 1c+2c set | 1/2 RHA ; Set, 2c cross LH and 1c turn LH to face 1cnr
- SetH&G, finish facing 3cnr **9**_
- 1/2 Reel4 on 1 diag, pass Rsh to face 17– 4cnr ; ¹/₂Reel4 on 2diag, finish (3x,1,2x)
- 25– Diagonal ½R&L with 1cnrs ; repeat with 2cnrs

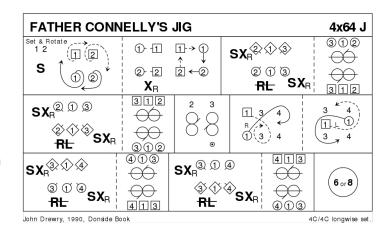


PROGRAMME ITEM – Extras 18

19 FATHER CONNELLY'S JIG J64 · 4/4L

John Drewry: The Donside Book · Crib: E-cribs · Diagram: Keith Rose's Diagrams

- 1– 1c+2c Set&Rotate (All set | petronella clw one place ; change places RH with P | chase one place clw) (2,1,3,4)
- 9- ½ diagonal R&L with 1cnrs (W up, M down) while{4} the 2cnrs (2M+3W) set & cross RH, all cnrs face out ; ½ Reels3 on the sides, 1c Rsh to 2cnr pos. (no loops at the end) (2x,1x,3x,4)
- **17–** Repeat figure from these positions with 2cnr persons (in 3cnr positions ; M up, W down) (to 2,1,3,4), 2c+3c finishing with loops into



- **25–** Reels3 across (Lsh to 1cnr) (2,1,3,4)
- **33–** 1c cross down RH between 3c | cast Rsh round new 1cnr (4W resp. 3M) ; change places up/dn LH | cast L (3c up) to (2,3,1,4)
- **41-56** 3c+1c+4c repeat the figures [9-24] above (2,3,1,4)
- **57–** 3c+1c+4c Circle6 and back (optional: 2c join in for Circle8 and back) (1c step down, to 2,3,4,1)

(note by Drewry: This is really two successive 3c dances of 32 bars, the figures of bars 9-24 being similar.