Leeds York Joint Ball 16 November 2019

1 J32 · 3/4L THE SHETLAND SHEPHERDESS

Ron Wallace: A Third Book of Graded Scottish Country Dances · Crib: E-cribs · Diagram: Keith Rose's Diagrams

- 1c dance between 2c and cast up to place; dance ½ Fig8 round 2c (1x,2,3)
- 9--1c cross down into mirror Reels3 on own side, 2c starting out and up (1,2,3)
- 1c (start inwards) change place with 2c 17--EH and face out | 1c turn 3c EH to face up in the middle; 1c dance to top and cast off (2,1,3)
- All A&R and clap on last beat of [28]; 25--All turn P RH (2,1,3)

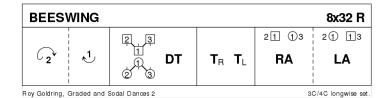
THE SHETLAND SHEPHERDESS 8x32 J					
1 2	1 2	∞	1 1 T _{L1}	Ū-鄠 T R	
1 2	1 2	$\overset{\circ}{\bigcirc}$	1-2 T _{R₂}	⊕-③ T L	
(2)	3	213		2 1 3	
N (1) 3		\	*	T _R	

Ron Wallace, San Andreas Collection, RSCDS Graded Book 3.8

2 **BEESWING** R32 - 3/4L

Roy Goldring: Graded and Social Dances 2 - 23 Dances · Crib: E-cribs · Diagram: Keith Rose's Diagrams

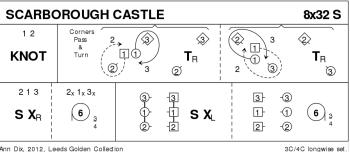
- 1c dance in to touch hands, cast to 3pl (2c up), dance up to face own side for
- 9-DTr (to 2,1,3)
- 1c turn RH; turn LH 17-
- Teapots R; and L (2,1,3) 25-



3 SCARBOROUGH CASTLE S32 - 3/4L

Ann Dix: The Leeds Golden Collection · Crib: E-cribs · Diagram: Keith Rose's Diagrams

- 1c+2c the Knot, 1c turning on to face
- 9-Cnrs pass and turn (with 1cnrs, pass Rsh, with 2cnrs) (to 2,1,3)
- All set | cross RH; Circle6 3/4 clw into 17facing lines across
- 25-All set | cross up/down LH; Circle6 3/4 cclw (2,1,3)

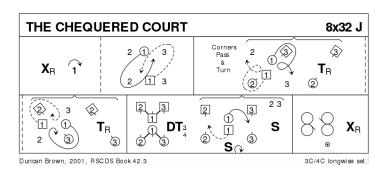


Ann Dix, 2012, Leeds Golden Collection

4 THE CHEQUERED COURT J32 · 3/4L

Duncan Brown: RSCDS XLII 3 · Crib: E-cribs · Diagram: Keith Rose's Diagrams

- 1- 1c cross RH | cast off (2c up); ½ Fig8 across to the R (1M up, 1W down) to face 1cnr
- 9- 1c+1cnrs pass and turn, at end 1c swivels R to be BtoB facing 4cnr; 1c+4cnrs pass and turn, 1c swivels R to finish BtoB facing own side for
- 17- DTr, 1c finish between end couple facing own side
- **25–** Reels3{6} across (Rsh to 4cnr) | 1c cross RH (2,1,3)



5 BROADFORD BAY R32 · 3/4L

Anne Grant: The Leaflet Dances with Music · Crib: E-cribs · Diagram: Keith Rose's Diagrams

- 1- 1c (leading)+2c (dance up to begin), dance between 3c, cast up and dance to top, and 1c cast off (to 2,1,3)
- **9** 2c+1c+3c G-Chain (2c cross to start), finish 2M & 1W facing out (2,1,3)
- 2W+1M turn RH 1½ while{4} 2M+1W chase ½ round clw to 1W/2M places while{4} 2M+1W turn LH 1¼ to face P on 2diagonal

BROADFORD BAY

1-2/3

2 1 3

CHAIN

 $\langle \hat{\mathbf{Q}} \rangle$

1

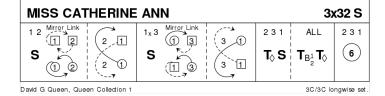
 T_{B1^1}

25– 2c+1c diagonal Reel4 (to 2,1,3)

6 MISS CATHERINE ANN S32 · 3/3L

David G Queen: Queen Collection of SCD Vol 1 · Crib: MiniCribs · Diagram: Keith Rose's Diagrams

- 1-8 1L+2L Set+Link while 1M+2M
 Reverse Set+Link, 1s dance 1/2 Fig of 8 round 2s
- 9-16 1M+3L Set+Link while 1L+3M Reverse Set+Link, 1s dance 1/2 Fig of 8 round 3s



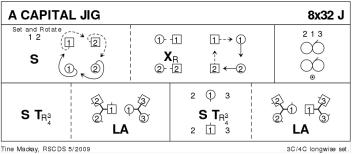
- 2s+3s+1s petronella turn into centre & set to partners, 1/2 turn 2H & petronella turn back to sides for...
- **25-32** 2s+3s+1s circle 6H round & back

8x32 R

7 A CAPITAL JIG J32 · 3/4L

Tine E MacKay: Magazine Dances 2005-2009 · Crib: E-cribs · Diagram: Keith Rose's Diagrams

- 1c+2c Set&Rotate, finish 1c facing 2c (2,1,3)
- 9-Rsh Reels3 on the sides
- 1c set | turn 3/4 RH; 2c+1W & 1M+3c 17-LHA (to 2,1x,3)
- 25-1c set | turn 3/4 RH; 2c+1M & 1W+3c LHA (2,1,3)



3C/4C longwise set

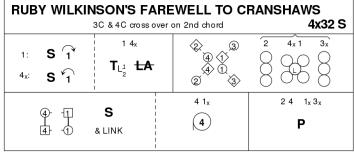
8 **RUBY WILKINSON'S FAREWELL TO CRANSHAWS**

S32 · 4/4L

Alasdair Brown: RSCDS LII 6 · Crib: MiniCribs · Diagram: Keith Rose's Diagrams

2 chords - 2nd chord 3s+4s cross to opp sides

- 1-8 1s+4s set, cast down/up to 2nd/3rd places (2s+3s step up/down bars 3-4). 1s+4s turn 1/2 LH & dance 1/2 LH across to 1M facing 3L, 1L+3M, 4M+2L, 4L+2M
- 4s+1s dance diagonal interlocking 9-16 reels of 4 with corner positions (LH across 1/2 way in middle) while 2s (in 1st place) & 3s (in 4th place) dance



Alasdair Brown, 2015, RSCDS Book 52.6

4C/4C longwise set.

- reels of 4 across. End with 4s+1s facing each other, NHJ with partner, (4s face down, 1s face up)
- 17-24 4s+1s Set+Link & dance circle 4H round to Left
- 25-32 2s+4s also 1s+3s dance Poussette 2 4 (1) (3)

9 **PELORUS JACK** J32 · 3/4L

Barry Skelton: RSCDS XLI 1 · Crib: E-cribs · Diagram: Keith Rose's Diagrams

- 1c cross RH, cast (2c up); 1c+3c RHA, finish 1M facing 1cnr, 1W behind him
- 9_ 1c in tandem +1cnrs ½ diagonal Reel3, Rsh to 3W (1M & 1W loop R singly for lead change, so 1W now leads P); 1/2 diagonal Reel3, Rsh to 2W (+ lead change)
- **PELORUS JACK** 8x32 J 1_x 3 (1)(1) 2 1_x X_R 1 RA LA TL1 S Ø 2 3 Change lead on bars 3 and 3 Barry Skelton, 1993, Dolphin Book, RSCDS Book 41.1 3C/4C longwise set

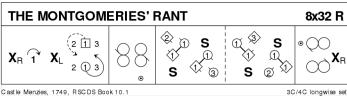
17-Continue pattern twice

2c+1c LHA; 1c turn LH 1/2 | all set (2,1,3) 25-

10 THE MONTGOMERIES' RANT R32 - 3/4L

Castle Menzies (18C): RSCDS X 1 · Crib: E-cribs · Diagram: Keith Rose's Diagrams

- 1c cross RH | cast off (2c up); cross LH | cast L (W up, M down)
- 9-2c+1W &1M+3c Rsh Reels3 across
- 1c NHJ set to 2W (swivel ½ inwards), 17set to 3M (veer L together), set to 3W (swivel ½ inwards), set to 2M (and face own 2cnr)



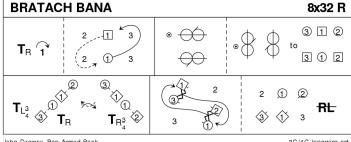
Reels3(6) on the sides, Rsh to 2cnr | 1c cross RH to 2pl 25-

11 PROGRAMME ITEM – Interval

BRATACH BANA 12 R32 · 3/4L

John Drewry: Bon Accord Book of Scottish Country Dances · Crib: E-cribs · Diagram: Keith Rose's Diagrams

- 1c turn RH | cast off (2c up) : ½ Fig8 to R around 1cnr (to 2,1x,3)
- ½Reel3 on sides (Rsh to 2cnr): 9_ ½Reel3 across (Lsh to 3cnr position), finish on sides (3x,1,2x)
- 17-1c turn ³/₄ LH. Turn 1cnr person (3cnr position) RH; pass Rsh, turn 2cnr person (4cnr position) 3/4 RH to promhold (cnr on the right)
- 25-These pairs change places Rsh | drop left hand and turn RH ½ to sidelines; half diagonal R&L (1st diagonal direction)



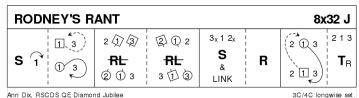
3C/4C longwise set

Note on [27-28]: originally 2 PdB. modified by Drewry to SkCh. O. Otto says best variant is corners in PdB. 1c in SkCh

RODNEY'S RANT 13 J32 · 3/4L

Ann Dix: QE Diamond Jubilee Dances · Crib: E-cribs · Diagram: Keith Rose's Diagrams

- 1c set | cast (2c up) ; dance between 3c and cast up (2,1,3)
- 9-Diagonal R&L (3x,1,2x)
- All S&Link3 into lines across: repeat 17-(2,1x,3)
- 25-1c ½ Fig8 L (W up, M down); All turn P RH (2,1,3)

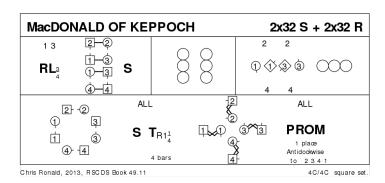


3C/4C longwise set

14 MACDONALD OF KEPPOCH M128 · 4S

Chris Ronald: RSCDS XLIX 11 · Crib: E-cribs · Diagram: Keith Rose's Diagrams

- 1-- 1c+3c ¾ R&L to BtoB facing sides | all set
- 9-- Parallel Reels4 across, 1c+3c finish half way the last left pass, in a line up and down the set
- 17-- 1c+3c Lsh Reel4, 1W+3W pass Rsh in middle to start, to finish in original places
- 25-- All set to P | all turn P RH 1½ | all in promhold chase cclw ½ (2,3,4,1)



The first two turns are in Strathspey time, the second two are in Reel time.

15 MAJOR IAN STEWART J32 · 3/4L

John Drewry: RSCDS XXXV 4 · Crib: E-cribs · Diagram: Keith Rose's Diagrams

- 1- 1c+2c turn RH ½ into | ½ RHA into; 2c+1c turn RH, 2c finish facing out (2,1,3)
- 9- Opposing Reels3 on own sides (1c inwards, Rsh to 4cnr) 1c finish facing 1cnr, 2c+3c finish with loops
- MAJOR IAN STEWART
 8x32 J

 1 2
 2 1
 2 1 3
 Hello-Goodbye
 2 1 3
 3x 1x 2x

 T_R½
 RA
 T_R
 S
 S
 S
 T_Q
 6 slip steps Cross R foot to 2 1 3 to 2 1 3

- **17–** SetH&G to (2,1,3)
- **25–** Circle6 L {3}, cross R foot over L and chase back cclw to (2,1,3)

16 THE AVIATOR J32 · 3/4L

Carola Fischer: RSCDS LII 9 · Crib: E-cribs · Diagram: Keith Rose's Diagrams

- 1-- 1c lead down (2c up), on [4] 1W crosses in front and, 1M following, casts up (round any standing M), to finish 1c in 2pl facing 3W
- 9-- 3W+1c+2M Rsh lead-change diag. Reel3; 1M dancing the full reel, **while for [13-16]** 1W turns 3M LH to finish behind 1M, both on midline facing up
- 17-- 2W+1c+3M Rsh lead-change diag.

 Reel3; 1W dancing the full reel, **while**for [21-24] 1M turns 3W LH to finish 1c in 2plx, 1W facing out
- 25-- 1c dance up (1W Rsh to 2M, 1M Rsh to 2W) | 1c dance Rsh round 2W to 2pl | All set.

17 MISS OGILVIE'S FANCY S32 · 3/4L

William (18C) Campbell: RSCDS XX 8 · Crib: E-cribs · Diagram: Keith Rose's Diagrams

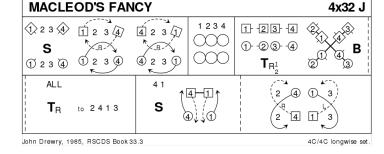
- **1–** 1c+2c Poussette (1,2,3)
- **9** 1c lead down the middle and up | cast off (2c up)
- 17- 1c+3c Circle4 and back
- **25** 2c+1c R&L

MISS OGII	LVIE'S FANCY		8x32 S
1 2		1 3	2 1
Р	$\stackrel{\longrightarrow}{\underset{R}{\longleftrightarrow}}$ $\stackrel{\frown}{1}$	4	RL
William Campbell, 1789, RSCDS Book 20.8			3C/4C longwise set.

18 MACLEOD'S FANCY J32 · 4/4L

John Drewry: RSCDS XXXIII 3 · Crib: E-cribs · Diagram: Keith Rose's Diagrams

- 1- 1c+4c set facing diagonally | 1W+4M cast R round own sideline and meet with ¾ RH turn in the middle, to places while{6} 1M+4W make that turn and cast R round own sideline to places
- 9- All dance Reels4 on the sides to finish (1,2,3,4) facing up/dn
- 17- Middles (2c+3c) turn ends RH ½ way to form a St Andrew's Cross (1c+4c retain RH and give LHA in the middle) |



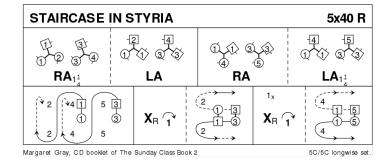
all set; continue turns once round RH, at the end 1c+4c pass Rsh on own side to end (2,4,1,3) (1M+4W with polite turn)

25– (Middle couples solo:) 4c+1c set, Women cross NHJ and face ends **while{2}** Men cross over outside them and turn inwards to join P; 4c(1c) lead up RH (lead down LH) between 2c(3c), cross and cast to 2pl(3pl) (2,4,1,3)

19 STAIRCASE IN STYRIA R40 · 5/5L

Margaret Gray: CD booklet of The Sunday Class Dance Book 2 · Crib: E-cribs · Diagram: Keith Rose's Diagrams

- 1- 1c+2M & 3c+4M RHA 1¼, 1c & 3c finishing in middle facing down, other cpls in own place; 1c+2W & 3c+4W LHA, finish facing down
- 9- 1c+4M & 3c+5M RHA same way; 1c+4W & 3c+5W LHA, 1W & 3W face out on own side with P behind
- 17– 1c & 3c (W leading) cast up 1 place, cross, cast up on M side to original places the W looping R



- **25–** 1c cross | cast 1 (2c up) ; 1c followed by 3c dance up & cast to (2,3,1x,4,5)
- 33- 1c cross | cast 1 (4c up) : 1c followed by 5c dance up & cast to (2.3.4.5.1)

20 TRIPLE HAPPINESS S32 · 3/3L

Yoshiki Oyama: RSCDS LII 10 · Crib: E-cribs · Diagram: Keith Rose's Diagrams

- 1-- 1c A&R{1+1} taking (or shaking) RH briefly | turn LH ½ facing down; cross LH between 2c and cast up to 1pl
- **9--** 1c+2c The Knot, 1c finish facing 1cnrs (2,1,3)
- 17-- Corners Pass and Turn BH (2,1,3)
- 25-- All chase clw ½; turn BH ½, face each other | cast R to exchanged places (3,1,2)

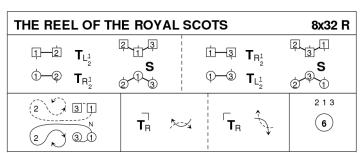
take R hands briefly briefly	Corners Pass 2 Turn Q	③ T _B
take R hands 2)	Turn (1)	<u> </u>
		S .
3 0	213	3 _x 1 _x 2 _x
T_{B}		

iki Oyama, 2016, RSCDS Book 52.10

21 THE REEL OF THE ROYAL SCOTS R32 · 3/4L

Roy Goldring: The Leaflet Dances with Music · Crib: E-cribs · Diagram: Keith Rose's Diagrams

- 1- 1W+2W (1M+2M) turn LH (RH) ½, finishing 1c BtoB in 2pl | All set as in DTr; 1W+3W (1M+3M) turn RH (LH) ½ | 2c+3c+1c set as in DTr
- 9- 1c followed by 3c dance up between 2c, cast off; dance NHJ down through 3pl, cast up to face 1cnrs, 3c looping into 3pl
- 17- 1c turn 1cnrs RH, pass Rsh (cnrs dance for {4}); turn 2cnrs RH (same), and cross Rsh to (2,1,3)
- 25- All circle6 and back

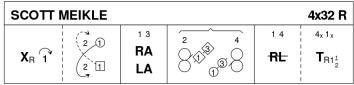


Roy Goldring, 1983, RSCDS Leaflet 7 3C/4C longwise set.

22 SCOTT MEIKLE R32 · 4/4L

Alice McLean: RSCDS XLVI 3 · Crib: E-cribs · Diagram: Keith Rose's Diagrams

- 1- 1c cross RH | cast (2c up) ; ½ Fig8 up (2,1,3,4)
- **9** 1c+3c RHA, LHA (2,1,3,4)
- Lsh opposing Reels3 across: (1W+3W behind dancing as one) with 2c and (3M+1M behind) with 4c (to 2,3,1,4)
- 25- 1c+4c ½ R&L; turn RH 1½ (2,3,4,1)



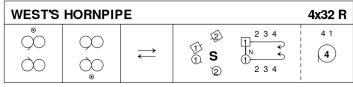
Alice McLean, Laurieston Collection 1, RSCDS Book 46.3

4C/4C longwise set.

23 WEST'S HORNPIPE R32 · 4/4L

Five Traditional Scottish Country Dances for 1965 · Crib: E-cribs · Diagram: Keith Rose's Diagrams

- 1– 1c+2c+3c mirror Reels3 on opposite sides (1c cross down, 2c out and up)
- **9** Repeat, 1c now to own sides
- 17– 1c lead down; and up to top to face 2c from the middle diagonally
- 25– 1c set to 2c | dance to the bottom (2c+3c+4c up) and turn inwards into ; 4c+1c Circle4 L.



Ladies Pocket Book, 1797, RSCDS 5/1965

4C/4C longwise set

24 THE SWAN AND THE TAY S32 · 3/3L

Audrey Saunders: Scottish Country Dances for Perth 800 · Crib: E-cribs · Diagram: Keith Rose's Diagrams

- 1- 1c (in and down) Fig8 on own sides (give hands) (1,2,3)
- 9- 1c cross into Reels3(6) on opp. sides | 2c dance up as 1c face 1cnr
- 17- 1c+cnrs Pass&Turn, pass Rsh; repeat with 2cnr, finish (2,1,3)
- **25** All set | cross RH ; chase ½ clw to (3,1,2)

THE SWAN AND THE TAY 3x32 S				
1 2 (3)	• •	Corners Pass 2 1 3	3	
1 2 3 Give hands	Give hands	Turn ② 1 3	T _R ②	
2 3	<u> </u>	2 1 3	2 _x 1 _x 3 _x	
	T _R	SXR	\bigcirc	
2 (3)	<u> </u>		to 3 1 2	

Audrey Saunders, Scottish Country Dances for Perth 800

3C/3C longwise set.