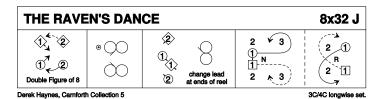
Leeds Branch May 2024

1 THE RAVEN'S DANCE J32 · 3/4L

Derek Haynes: Carnforth Collection of SC Dances 5 · Crib: E-cribs · Diagram: Keith Rose's Diagrams

- 1- 1c+2c DblFig8 (1c cross down, 2c dance up, no cast), at the end 2c face out
- 9- Crossover Reels3 on the sides (1c cross down, 2c out and up), finish 1c side by side at top facing down, W on the R, 2c facing out

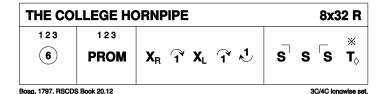


- 17- 1c (together) +2c Lead-change Reel3 across, Rsh to 2M. 2c finish in 1pl with 1c in between facing down
- 25- 1c dance down, cast up round 3c, lead up, cross between 2c and cast off (2,1,3)

2 THE COLLEGE HORNPIPE R32 · 3/4L

William Boag (18C): RSCDS XX 12 · Crib: E-cribs · Diagram: Keith Rose's Diagrams

- 1- 1c+2c+3c circle6 and back, finishing in couples for
- 9- 1c+2c+3c Promenade
- 17- 1c cross RH, cast off one {3} cross LH, cast off one | lead up to face 1cnrs (2c up on [19-20]



25- 1c SetH&G with clap on [31] and Petronella Turn to own sideline

3 THE BONNIE TREE S32 · 3/4L

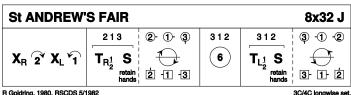
Romaine Butterfield: RSCDS XLVI 6 · Crib: E-cribs · Diagram: Keith Rose's Diagrams

- 1- 1c dance below 3c cast up, dance between 2c and cast off (2c up) (2,1,3)
- 9- All turn P BH ½ and twirl to P's place (2x,1x,3x); All circle6 L ¾ into lines across, (M at top)
- THE BONNIE TREE 8x32 S 2-2x 1x 3x 3 3 ∕́③^{`¥} 3 2 1 3 6 1-1 `**I** ંX_R ② તા કે 3-3 2 2 1 (2) $\mathsf{T}_{\mathsf{B}^1_2}$ X_R Romaine Butterfield, RSCDS Book 46.6
- 17- 1c change place RH | 1c cast R while{2} 3M+2W change place diagonally RH (2,1,3); 1c cross RH | 1c cast R while{2} 2M+3W change places RH, finish in lines across (W at top)
- 25- All turn P BH ½ and twirl to P's place; All circle6 L ¾ to (2,1,3)

4 ST ANDREW'S FAIR J32 · 3/4L

Roy Goldring: Five Scottish Country Dances 1982 · Crib: E-cribs · Diagram: Keith Rose's Diagrams

- 1c cross RH | cast off 2 (2c up); cross LH and cast up (2,1,3)
- 9-All turn RH 1/2 | retain hold & set; all chase clw to own sides (3,1,2)
- 17-3c+1c+2c Circle6 and back
- All turn LH 1/2 | retain hold & set; all 25chase cclw to (2,1,3)



3C/4C longwise set.

Note: 3c does not move on bars 1-8.

5 **RED GHILLIES** R40 · 4/4L

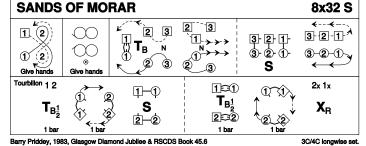
Ann Skipper & Neil Stewart McLeod: If The Ghillie Fits · Crib: E-cribs

- 1-1c cross between 2c, cast behind 3c; cross down and cast up round 4c
- 9-1c cross up between 3c and cast behind 2c to top; turn RH 1½ to 1pl
- 17-1c+2c ½R&L; 1c+3c ½R&L
- 25-1c+4c ½R&L; All turn RH (2x,3x,4x,1x)
- All set | All "La Baratte" [turn P RH ½ to full arms' length | change back sideways, W passing in 33front with her back to M, changing hands overhead to LH | turn LH ½ to own side] (2,3,4,1)

6 SANDS OF MORAR S32 · 3/4L

Barry Priddey: RSCDS XLV 6 · Crib: E-cribs · Diagram: Keith Rose's Diagrams

- 1-1c Fig8 round 2c, giving hands
- 9-All Mirror Reels3 on own side, 1c starts in, join hands on meeting P
- 17-1c turn BH | 1c dance to 3pl NHJ while{4} 2c+3c continue reel to top and follow behind 1c; 3c+2c+1c set facing down | 1c cast to top, 2c+3c following to finish (1,2,3)
- 25-1c+2c Tourbillon (1c+2c turn P BH ½, opening out to one place clw in the

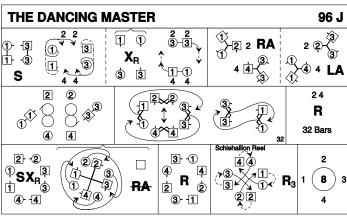


square (1c to W side, 2c to M side) | 1c set to 2c; repeat figure (to 2x,1x) | 2c+1c cross RH) (2,1,3)

7 THE DANCING MASTER J96 · 4S

John Drewry: Thirty Popular Dances, Volume Two · Crib: E-cribs · Diagram: Keith Rose's Diagrams

- 1c set to 3c | both cast 14 clw into the middle and face across; 1c+3c cross RH | chase clw to P's place facing clw
- 9-1c+2W & 3c+4W RHA (1c+3c, W leading, pass through own place into); 1c+4M & 3c+2M LHA, finish again in P's place
- 17-1c & 3c (W leading M) Rsh Reels3 with the same two corners (1c+2W+4M, 3c+4W+2M), 1c+3c face out in P's place, 2c+4c face in and all take promhold
- 25-1c+3c chase clw half round, while {4} 2c+4c A&R; 1c & 3c pass Rsh to own place



- John Drewry, 1989, Donside Book, RSCDS Thirty Popular Dances Vol 2
- 4C/4C square set

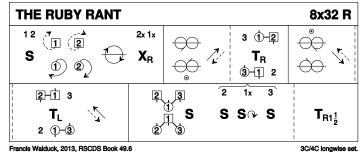
- 33-64 2c+4c repeat [1-32]
 - All set to P | change places RH (M face out); all W 1/2RHA and dance out to W place 3/4 clw from 65the start while {4} all M dance one place clw, to meet "opposite partner"
 - 73-Repeat [65-72] with new partner (to 3,4,1,2)
 - Half Schiehallion Reel (to own places) 81-
 - 89-All circle8 and back.

Note by Drewry: On [65–68] and [69–72] the W use RH twice. This can be avoided by substituting: [65–68] "All set to P | change places passing Rsh, (M face out)"

8 THE RUBY RANT R32 · 3/4L

Francis Walduck: RSCDS XLIX 6 · Crib: E-cribs · Diagram: Keith Rose's Diagrams

- 1c+2c set | in square cast clw 2 places | cross RH (1c face out) (2,1,3)
- ½ Reels3 on sides, Rsh to 3cnr, at end 9-1c cross to 2plx; 1c turn 1cnr (pos) RH (3,1x,2)
- 17-½ Reels3 on sides, Lsh to 2cnr, at end 1c cross to 2pl; 1c turn 4cnr (pos) LH and finish BtoB facing opposite side for
- 25-All Set as in DTr | All set, 1c pivoting R to face P; 1c turn P RH 1½ to (2,1,3)



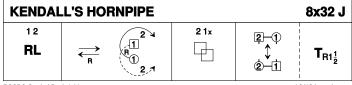
3C/4C longwise set.

9 PROGRAMME ITEM - Interval

10 KENDALL'S HORNPIPE J32 · 2/4L

RSCDS Graded 22 · Crib: E-cribs · Diagram: Keith Rose's Diagrams

- 1c+2c R&L
- 9-1c Lead down the middle {3} and up {3}, cross and cast off (2c up) (to 2, 1x)
- 17-2c+1c L-Chain (2,1x)
- 1c+2c A&R; 1c turn RH 1½ (2,1) 25-

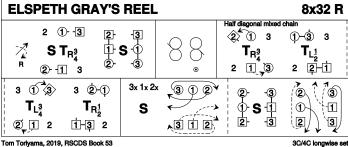


RSCDS Graded Book 1.22 2C/4C longwise set.

11 **ELSPETH GRAY'S REEL** $R32 \cdot 3/41$

Tom Toriyama: RSCDS LIII 7 · Crib: E-cribs · Diagram: Keith Rose's Diagrams

- 1c cross RH to 2plx (2c up) | set to 1cnrs; turn 1cnrs RH into facing lines3 across | all set
- 9-Reels3 across, 1c RSh to 1cnrs. 1c finish in 2plx (2,1x,3)
- 17-1c dance to 2cnrs place while{2} 2cnrs turn RH 34 to 2plx and face out | 1M+3M & 1W+2W change places LH; 1c dance to 1cnrs place while {2} 1cnrs turn LH 34 to 2plx and face out | 1M+2M & 1W+3W change places RH (3x,1x,2x)

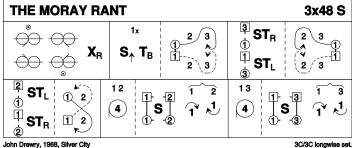


25-All set | 2c+3c Link on sides to exchanged places while (2) 1c Petronella turn (Skip Ch) into facing lines3 across; all set | 2c+3c Link across to exchanged places while{2} 1c Petronella turn (Skip Ch) to 2pl (2,1,3)

12 THE MORAY RANT S48 · 3/3L

John Drewry: Silver City Book of SCD · Crib: E-cribs · Diagram: Keith Rose's Diagrams

- Inveran reels(6) (1c cross down from top, cross up from bottom) | 1c cross RH to (1x,2,3)
- 9-1c set advancing | turn BH; dance down between 2c, cast behind 3c, finish BtoB between 3c facing opp. side
- 17-1M+3W & 1W+3M set & turn EH 3/4 (1c start out between 2c and 3c); 1c dance up, cast up behind 2c, finish BtoB between 2c facing opp. side



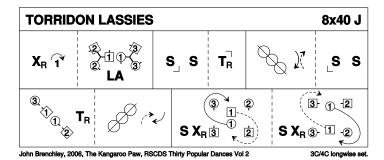
3C/3C longwise set.

- 25-1M+2W & 1W+2M set & turn EH ¾ (1c start out between 2c and 3c); 1c ½Fig8 round 2c to
- 33-1c+2c Circle4 L; 1c facing 2c NHJ set and 1c face up | 1c cast off while{2} 2c lead up (2,1,3)
- 1c+3c repeat [33-40] to (2,3,1) 41-

13 **TORRIDON LASSIES** J40 · 3/4L

John Brenchley: Thirty Popular Dances, Volume Two · Crib: E-cribs · Diagram: Keith Rose's Diagrams

- 1-1c cross RH | cast off (2c up); Teapots L, finish BtoB facing 4cnr
- 9-SetH&G to 4cnr and P. and face 1cnr: Turn 1cnr RH and face 2cnr
- ½ Reel4 on 2diag and face 3cnr; 17-SetH&G to 3cnr and P and face 4cnr
- 25-Turn 4cnr RH and face 1cnr; ½ Reel4 with 1cnrs to meet in centre Rsh to Rsh facing up/dn



33-1c cast Rsh round 2cnr to 2plx; ½ Fig8 round 4cnr to 2pl while{8} corners set to P | cross RH; set facing up/dn and change places RH to (2,1,3)

14 THE LADIES OF DUNSE R40 · 3/4L

RSCDS XXVI 11 · Crib: E-cribs · Diagram: Keith Rose's Diagrams


- 1- 1c lead down the middle and up {6}, cast off (2c up)
- **9–** 2c repeat (1,2,3)
- 2c (1c following) cross down into a Fig8 round 3c, to finish (2,1,3)
- 25- 1c+3c R&L, finish facing 1cnrs (1M has no polite turn)
- 33- 1c set to 1cnr, to 2cnr, pulling Rsh back to sideline facing P; turn RH 1½ to (2,1,3).

THE LADIES OF DUNSE 2 11--2 3 RL 8x40 R 7 R1 13 RL 8C/06 Book 26.11

15 CITY OF BELFAST \$32 \cdot 3/3L

Lucy Mulholland: RSCDS XLVIII 6 · Crib: E-cribs · Diagram: Keith Rose's Diagrams

- 1- 1c ½ Fig8 round 2c; 1c turn 2c EH 1¼ into line across, 1c in the middle
- 9- 1c+2c Reel4, finish 2c in 1pl and 1c (last pass is Lsh) facing 1cnr
- 17- 1c set to 1cnr | set to 2cnr, dancing R into sideline (2,1x,3); All set | 1c cross RH
- **25-** 1c+3c Espagnole (2,3,1)



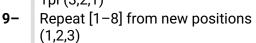
Lucy Mulholland, 2007, Belfast Diamond Jubilee Book, RSCDS Book 48.6

3C/3C longwise set.

16 THE WILD GEESE J32 · 3/4L

RSCDS XXIV 3 · Crib: E-cribs · Diagram: Keith Rose's Diagrams

1- 1c+3c set advancing to midline with P on R | BiL; 1c turn ¾ RH and cast off to 3pl while{4} 3c turn ¾ RH and lead to 1pl (3,2,1)



- THE WILD GEESE 8x32 J 13 21 3 1 1 2 3 1133 $T_{R_{4}^{3}}$ ≺_R R RL S ① 2 ③ S RSCDS Book 24.3 3C/4C longwise set.
- 17- 1c lead down the middle (2c up on [19-20]); and up to (2,1,3)
- **25-** 2c+1c R&L

17 JOVIAL JACK R32 · 3/4L

Brenda Burnell: The Leeds Golden Collection · Crib: MiniCribs · Diagram: Keith Rose's Diagrams

- 1-8 1s+2s+3s dance reflection reels of 3 on sides (1s in & down to start)
- 9-16 1s lead down for 3 bars, lead up to top (3 bars) and 1s cast to 2nd place & face down
- 17-20 1s+3s set, 1M+3M turn RH while 1L+3L turn LH, 1s end facing up
- 21-24 1M+2M turn LH while 1L+2L turn RH, 2s+1s+3s set
- **25-32** 2s+1s+3s circle round & back

JOVIAL JACK8x32 R \bigcirc </

Brenda Burnell, 2008, Leeds Golden Collection

3C/4C longwise set.

18 PROGRAMME ITEM – Extras

19 FAREWELL TO BALFOUR ROAD J32 · 5/5L

Andrew Buxton: RSCDS LII 7 · Crib: SCDDB Contributed Cribs & Diagrams · Diagram: Keith Rose's Diagrams

- 1- 1c+2c 4H round and back
- 9- 1c+2c set & link; 1c+3c set & link
- 17- [2c start from top as 1c] 1c+4c+5c mirror reels3 on sides
- 25- 1c set | cross down RH to 4pl [4c up]; 1c set | cross down LH to 5pl [5c up]

FAREW	ELL TO B	ALFOUR	ROAD		
5 couples 2C start on bar 17					96 J
12	12	13	145		1x
4	S & LINK	S & LINK	•	S 🔏	SX
Andrew Buxton, 2015, RSCDS Book 52.7					5C/5C longwise set

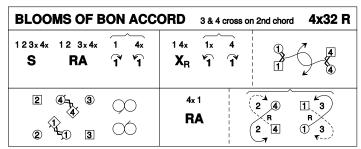
Repeat pattern until 1c are back at top but allow 5c to finish their turn [96 bars total]

20 BLOOMS OF BON ACCORD R32 · 4/4L

John Drewry: Deeside Book Part 2 · Crib: E-cribs · Diagram: Keith Rose's Diagrams

3c+4c cross on 2nd chord(1,2,3x,4x). This dance has top/bottom symmetry

- 1- All C set | 1c+2c & 3c+4c RHA | 1c & 4c cast in to 2pl/3pl while{2} 2c+3c lead out to end places
- 9- 1c+4c cross RH, cast to ends, meet in promhold and dance in between end couples, curve round the other couple Rsh to finish 1c / 4c on M/W side facing out and right



John Drewry, 1971, Deeside Book 2

4C/4C longwise set.

- 17- 1c & 4c (in promhold) Rsh Reels3 with the "corners" on M/W sides, at end meet in the centre
- 25- 4c+1c RHA, at end M swivels right so couples face ends of set (1c down, 4c up, W on P's left, RHJ); 4c&1c cross between end couples and cast in to (2,4,1x,3x)

21 THE GARRY STRATHSPEY \$32 \cdot 4/4L

James B Cosh: Twenty Two SCD · Crib: E-cribs · Diagram: Keith Rose's Diagrams

- 1- 1c+2c & 3c+4c ½R&L; 1c+4c ½R&L (2x,4,1,3x)
- 9- 2c+4c & 1c+3c ½circle4 L | 2c+3c ½circle4 R; 1c lead to top (others step down) (to 1x,4x,3x,2x)
- 17- End couples facing middle couples All Set H.Schottische; half G-Chain (2,3,4,1)
- 25- All Reels4 on own sides.

